Higher Education



Higher Education

University of Delaware

Delaware State University

Delaware Institute of

Veterinary Medical Education

- Operations

Delaware Geological Survey*

*Organization for budgeting and accounting purposes only.

- Sponsored Programs and Research

Delaware Technical Community College

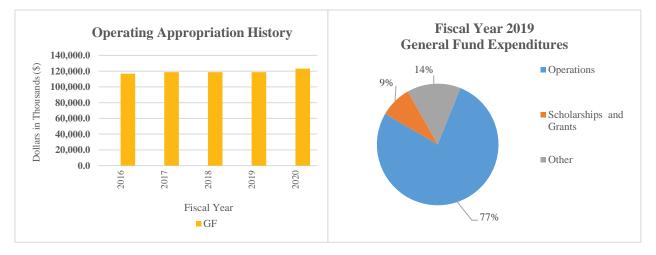
- Office of the President
- Owens Campus
- George Campus - Stanton Campus
- Terry Campus

University of Delaware



At a Glance

- Enroll an average of 23,808 individuals and award 5,834 degrees;
- Offer 44 doctoral, 115 master, 140 bachelor and 4 associate degree programs and 100+ study abroad programs;
- Offer 21 NCAA Division I teams, 38 club sports with 1,463 participants and 29 intramurals sports with 5,620 participants.



Overview

The mission of the University of Delaware (UD) is to develop and maintain strong undergraduate and graduate curricula; strengthen academic, research and service programs; and maintain a strong academic reputation that continues to attract highly qualified students.

The educational experience at UD is one of intellectual fulfillment and preparation for productive careers. The first concern of UD's program of instruction is to provide rigorous and demanding standards to develop primary linguistic, cognitive and information skills in students for success at UD and in postgraduate life.

UD exists to cultivate learning, develop knowledge and foster the free exchange of ideas. Stateassisted, yet privately governed, UD has a strong tradition of distinguished scholarship, research, teaching and service that is grounded in a commitment to increasing and disseminating scientific, humanistic and social knowledge for the benefit of the larger society. With roots reaching back to 1743, and chartered by the State in 1833, UD is a land-grant, sea-grant and space-grant institution.

UD is dedicated to outstanding undergraduate and professional education and serves as a major research university with extensive graduate programs. University faculty are committed to the

University of Delaware



intellectual, cultural and ethical development of students as citizens, scholars and professionals. Graduates are prepared to contribute to a global society that requires leaders with creativity, integrity and a dedication to service.

As an institution engaged in addressing the critical needs of the State, nation and global community, UD carries out its mission with the support of alumni who span the globe and partner with public, private and nonprofit institutions in Delaware and beyond.

On the Web

For more information, visit <u>udel.edu</u>.

Performance Measures

IPU	Performance Measure Name	Fiscal Year 2019 Actual	Fiscal Year 2020 Budget	Fiscal Year 2021 Governor's Recommended
90-01-01	University of Delaware			
	# of matriculated students:			
	Undergraduate*	19,060	19,047	19,156
	Graduate	4,164	4,130	4,180
	% of resident students:			
	Undergraduate*	39	39	40
	Graduate	24	24	25
	% of domestic			
	underrepresented minority			
	students:			
	Undergraduate*	16	17	18
	Graduate	11	11	12
	Median SAT scores for Newark			
	campus entering freshman	1250	1250	1250
	% of student retention Newark			
	campus freshman to			
	sophomore**	90	91	91
	% of Newark campus students			
	graduating within six years***	83	82	83

University of Delaware



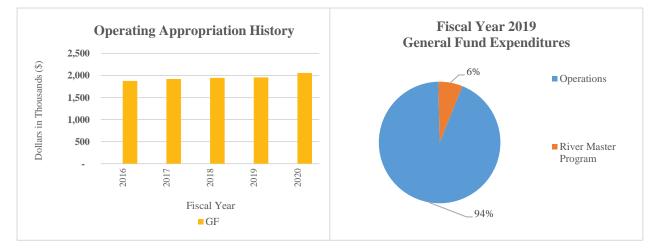
IPU	Performance Measure Name	2019 2020 Actual Budget		Fiscal Year 2021 Governor's Recommended
	% of baccalaureate graduates employed or in graduate school****	93	95	94
	*Includes Associate in Arts program **Fiscal Year 2019 represents the 2 entering cohort, and Fiscal Year 2 ***Fiscal Year 2019 represents the entering cohort, and Fiscal Year 2 ****Fiscal Year 2019 represents the 2018 graduating class, and Fiscal Y	2017 entering cohort, 2021 represents the 2 2012 entering cohor 2021 represents the 2 e 2017 graduating ch	019 entering cohort. t, Fiscal Year 2020 re 014 entering cohort. ass, Fiscal Year 2020	presents the 2013 represents the

Delaware Geological Survey



At a Glance

- Serve as a science-support agency for all branches of State government;
- Conduct programs for geologic, hydrologic and topographic mapping of Delaware and maintain databases of subsurface geologic borings, cores, well records and samples;
- Conduct hydrologic and geologic research and investigations and disseminate the results through public service, publications and the Internet;
- Manage all agreements with the U.S. Geological Survey and U.S. Bureau of Ocean Energy Management, Regulation and Enforcement; and
- Maintain the Geological Survey building and all supporting equipment on the University of Delaware campus.



Overview

The Delaware Geological Survey (DGS) is a service-based agency whose mission is to provide objective earth science information, advice and service to its stakeholders: residents of Delaware, state agencies, local governments, policy makers, industries and educational institutions of Delaware. DGS conducts practical and applied geologic and hydrologic research and exploration for the benefit of the residents of Delaware. DGS disseminates information through the Internet, publications and public service.

On the Web

For more information, visit <u>dgs.udel.edu</u>.

Delaware Geological Survey



Performance Measures

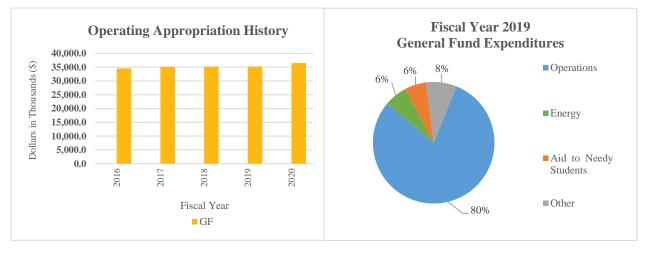
IPU	Performance Measure Name	Fiscal Year 2019 Actual	Fiscal Year 2020 Budget	Fiscal Year 2021 Governor's Recommended
90-01-02	Delaware Geological Survey			
	# of geologic mapping square			
	miles (cumulative)	2,459	2,526	2,698
	# of DGS well records in			
	database	36,478	37,371	38,425
	# of water level records in			
	database (millions)	21.3	22.2	23.2
	# of water salinity observations			
	to look for sea level rise & salt			
	water intrusion (millions)	1.5	2.2	3.3
	# of stream gages	10	10	10
	# of tide gages	7	7	7
	# of website page views			
	(annual)	163,859	171,921	171,742

Delaware State University



At a Glance

- Enroll an average of 4,644 individuals and graduate 772 students;
- Offer five doctoral, 16 master and 42 bachelor degree programs;
- Recruit and retain outstanding and engaged faculty and provide a 15:1 student to faculty ratio; and
- Maintain a retention rate of 70 percent, with goals to increase the rate by 2 percent annually for the next five years.



Overview

Delaware State University (DSU) is a public, comprehensive, 1890 land-grant institution offering access and opportunity to diverse populations from Delaware, the nation, and the world. DSU integrates excellence in teaching, research, and service within all baccalaureate, master and doctoral programs, while providing the individualized support necessary for all students to succeed. Our commitment to advancements in science, technology, liberal arts, and the professions produces capable and productive leaders prepared to contribute to the sustainability and economic development of the local, national, and global community.

On January 1, 2020, Dr. Tony Allen became DSU's 12th President. His experience as Provost and Executive Vice President since 2017, combined with senior management roles at MBNA and Bank of America, along with his proven leadership in public service at the Greater Metropolitan Wilmington Urban League, Public Allies Delaware and the Wilmington Education Improvement Commission, equips him to lead the institution to achieve his vision: DSU will become the nation's most diverse, contemporary Historically Black College and University (HBCU).

Delaware State University



Currently enrolling over 5,000 students, DSU has been recognized for the past four years as the nation's #4 public HBCU (*US News & World Report*) and is ranked in the top third of all universities receiving federal research funding. Over the past decade, as college enrollments nationwide declined 5 percent, DSU has grown by 22 percent, including a presence in all three counties, online, with adult learners and in 23 nations across the globe.

DSU is the nation's top provider of professional pilots of color; within Delaware, DSU is the primary provider of teachers, nurses, social workers and accountants of color; and a regional leader in placing students of color in graduate STEM programs. DSU's core professional programs (e.g., Business, Teacher Education and Nursing) hold the most prestigious national accreditations in their disciplines.

DSU is also home to the Early College High School which provides first-generation college-bound students the opportunity to earn 60+ college credits tuition-free before graduation saving their families an average of \$47,000 in higher education debt. The first two graduating classes have been awarded \$14.0 million in scholarships and 52 percent of them have elected to continue at DSU.

DSU pursues a broad array of initiatives with significant positive social and economic impacts within Delaware, including the Centers for Neighborhood Revitalization Research, Global Africa, Health Disparities and Trauma-informed practice.

On the Web

For more information, visit <u>desu.edu</u>.

Performance Measures

IPU	Performance Measure Name	Fiscal Year 2019 Actual	Fiscal Year 2020 Budget	Fiscal Year 2021 Governor's Recommended
90-03-00	Delaware State University			
	# of students enrolled in credit courses	4,872	5,054	5,186
	# of graduates	836	859	905
	% of student retention -			
	freshman to sophomore	72.4	70.5	71.7
	% of six-year graduation rate	41.6	44.9	49.1

Delaware State University



IPU	Performance Measure Name	Fiscal Year 2019 Actual	Fiscal Year 2020 Budget	Fiscal Year 2021 Governor's Recommended
	# of minority graduates in scientific, health related, and teaching fields	170	174	181
	# of graduates who enter graduate and professional schools	135	137	145
	% of faculty with a terminal degree	93.0	93.0	93.0
	\$ of competitive grants awarded (millions)	23.0	23.0	23.0

Delaware Technical Community College

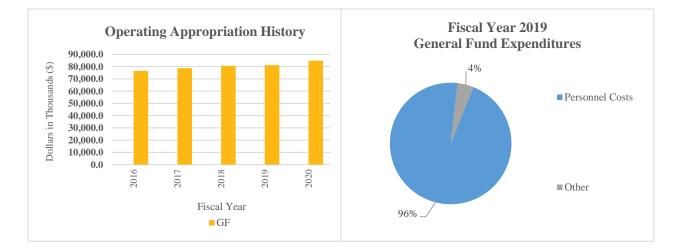


Delaware Technical Community College

- Office of the President
- Owens Campus
- George Campus
- Stanton Campus
- Terry Campus

At a Glance

- Provide general education to help students become aware of social problems, develop an appreciation of human differences, enhance social and political involvement, realize environmental issues, build a sense of ethical responsibility, and have access to and use of informational resources;
- Provide transfer education programs that facilitate access to upper division baccalaureate degree programs at area colleges and universities;
- Provide opportunities for student development, including counseling, academic advising, career planning, financial aid programs, tutoring, student activities, job placement and transfer advisement;
- Offer workforce training to assist new and existing industries and businesses in improving quality and productivity; and



• Provide advanced technology applications for credit and non-credit education and training.

Delaware Technical Community College



Overview

Delaware Technical Community College (DTCC) is a statewide multi-campus community college committed to providing open admission postsecondary education. DTCC provides academic, technical, continuing education and industrial training opportunities to Delaware residents at four campuses.

Numerous degree programs are offered, including the Associate in Applied Science degree, which is granted upon successful completion of specific curriculum requirements. In addition, diploma and certificate programs are offered in a variety of technical areas at each campus.

DTCC and its campuses are fully accredited by the Commission on Higher Education, Middle States Association of Colleges and Schools. In addition, several curricula have earned program-based accreditation by various professional organizations.

The George Campus is located in Wilmington; the Stanton Campus is near Newark; the Owens Campus is near Georgetown; and the Terry Campus is north of Dover.

The President's Office, located adjacent to the Terry Campus, functions as a central office by providing a variety of services in support of the campuses. DTCC's enrollment has grown dramatically in recent years. It is estimated that one-fourth of Delaware's adult population has taken courses at DTCC in its short history.

On the Web

For more information, visit <u>dtcc.edu</u>.

Performance Measures

IPU	Performance Measure Name	Fiscal Year 2019 Actual	Fiscal Year 2020 Budget	Fiscal Year 2021 Governor's Recommended
90-04-00	Delaware Technical Commun	nity College		
	# of students enrolled in			
	academic programs	19,589	19,785	19,983
	# of Associate in Arts students	768	776	783
	% minority students	49	49	49
	% in-state students	95	95	95
	# of Bachelor degrees awarded	43	43	44
	# of Associate degrees awarded	1,676	1,693	1,710
	# of diplomas awarded	102	103	104

Delaware Technical Community College



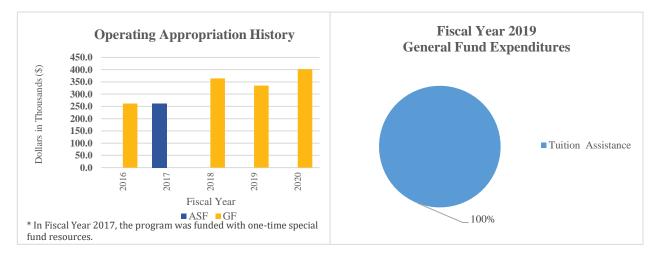
IPU	Performance Measure Name	Fiscal Year 2019 Actual	Fiscal Year 2020 Budget	Fiscal Year 2021 Governor's Recommended
	# of certificates awarded	176	178	180
	# of non-credit awards	6,098	6,159	6,221
	% continuing education	30	30	30
	% employed in Delaware	83	83	83

Delaware Institute of Veterinary Medical Education



At a Glance

- Provide an alternative to a state-supported veterinary medical school; and
- Create opportunities for Delaware residents to obtain veterinary training.



Overview

In Fiscal Year 2019, the Delaware Institute of Veterinary Medical Education (DIVME) supported eight students at the University of Georgia and two students at Oklahoma State University.

Performance Measures

IPU	Performance Measure Name	Fiscal Year 2019 Actual	Fiscal Year 2020 Budget	Fiscal Year 2021 Governor's Recommended
90-07-01	Delaware Institute of Veterin # of students supported in veterinary medical schools	ary Medical Educe	ation 9	13

HIGHER EDUCATION DEPARTMENT SUMMARY

90-00-00		POSIT	IONS			DOI	LLARS	
Appropriation Units	FY 2019 Actual	FY 2020 Budget	FY 2021 Request	FY 2021 Recommend	FY 2019 Actual	FY 2020 Budget	FY 2021 Request	FY 2021 Recommend
University of Delaware								
General Funds Appropriated S/F					125,230.3	125,304.3	133,596.0	130,036.0
Non-Appropriated S/F					501.5			
					125,731.8	125,304.3	133,596.0	130,036.0
Delaware State University								
General Funds Appropriated S/F					35,930.8	36,507.7	40,752.8	39,113.4
Non-Appropriated S/F					51,914.7	127,558.0	127,558.0	127,558.0
					87,845.5	164,065.7	168,310.8	166,671.4
Delaware Technical Comm	nunity Colle	ge						
General Funds Appropriated S/F	788.0	793.0	793.0	793.0	83,863.9	84,866.7	88,222.4	88,222.4
Non-Appropriated S/F	360.0	360.0	360.0	360.0	109,908.9	118,396.2	118,034.5	118,034.5
	1,148.0	1,153.0	1,153.0	1,153.0	193,772.8	203,262.9	206,256.9	206,256.9
DIVME								
General Funds Appropriated S/F Non-Appropriated S/F					301.5	402.0	448.5	448.5
					301.5	402.0	448.5	448.5
TOTAL								
General Funds Appropriated S/F	788.0	793.0	793.0	793.0	245,326.5	247,080.7	263,019.7	257,820.3
Non-Appropriated S/F	360.0	360.0	360.0	360.0	162,325.1	245,954.2	245,592.5	245,592.5
	1,148.0	1,153.0	1,153.0	1,153.0	407,651.6	493,034.9	508,612.2	503,412.8

HIGHER EDUCATION DEPARTMENT SUMMARY

90-00-00		POSIT	TIONS			DOI	LLARS	
Appropriation Units	FY 2019 Actual	FY 2020 Budget	FY 2021 Request	FY 2021 Recommend	FY 2019 Actual	FY 2020 Budget	FY 2021 Request	FY 2021 Recommend
			- 1	Recommend			1	Kecommenu
OTHER AVAILABLE	E FUNDS - RE	GULAR OPI	ERATIONS					
General Funds					4,050.0	20,561.1		
Special Funds					1.6			
SUBTOTAL	_				4,051.6	20,561.1		
TOTAL DEPARTME	NT - REGULA	AR OPERAT	IONS					
General Funds					249,376.5	267,641.8	263,019.7	257,820.3
Special Funds					162,326.7	245,954.2	245,592.5	245,592.5
TOTAL					411,703.2	513,596.0	508,612.2	503,412.8
TOTAL DEPARTMEN	Т							
FIRST STATE IMPR	OVEMENT F	UND - SPEC	IAL FUNDS	1				
CAPITAL IMPROVE	MENTS - SPE	CIAL FUNE	DS		9,003.4			
GRAND TOTAL								
General Funds					249,376.5	267,641.8	263,019.7	257,820.3
Special Funds					171,330.1	245,954.2	245,592.5	245,592.5
GRAND TO	DTAL				420,706.6	513,596.0	508,612.2	503,412.8
	(Reve	rted)			10.3			
	(Encu	mbering)			61.1			
	(Cont	inuing)			20,500.0			

HIGHER EDUCATION UNIVERSITY OF DELAWARE APPROPRIATION UNIT SUMMARY

90-01-00		POSIT	TIONS			DOI	LLARS	
Programs	FY 2019 Actual	FY 2020 Budget	FY 2021 Request	FY 2021 Recommend	FY 2019 Actual	FY 2020 Budget	FY 2021 Request	FY 2021 Recommend
University of Delaware								
General Funds Appropriated S/F					123,256.1	123,247.1	131,482.5	5 127,922.5
Non-Appropriated S/F					501.5			
					123,757.6	123,247.1	131,482.5	127,922.5
DE Geological Survey								
General Funds Appropriated S/F					1,974.2	2,057.2	2,113.5	2,113.5
Non-Appropriated S/F					1,974.2	2,057.2	2,113.5	2,113.5
TOTAL								
General Funds Appropriated S/F					125,230.3	125,304.3	133,596.0	130,036.0
Non-Appropriated S/F					501.5			
					125,731.8	125,304.3	133,596.0	130,036.0

HIGHER EDUCATION UNIVERSITY OF DELAWARE UNIVERSITY OF DELAWARE INTERNAL PROGRAM UNIT SUMMARY

90-01-01	EX 2010	EX 2020	EX7 2021	EX7 2021	Inflation	C4	F h	
Lines	FY 2019 Actual	FY 2020 Budget	FY 2021 Request	FY 2021 Base	& Volume Adjustment	Structural Changes	Enhance- ments	FY 2021 Recommend
Contractual Services								
General Funds Appropriated S/F								
Non-Appropriated S/F	501.5							
College of Business & Eco								
General Funds Appropriated S/F Non-Appropriated S/F	1,741.0	1,787.1	1,822.4	1,822.4				1,822.4
	1,741.0	1,787.1	1,822.4	1,822.4				1,822.4
College of Agriculture&Na	at Res							
General Funds Appropriated S/F Non-Appropriated S/F	5,420.3	6,022.8	6,330.2	6,102.6				6,102.6
Non-Appropriated 5/F	5,420.3	6,022.8	6,330.2	6,102.6				6,102.6
College of Arts & Sciences	1							
General Funds Appropriated S/F Non-Appropriated S/F	2,802.7	2,867.1	2,685.5	2,913.1				2,913.1
	2,802.7	2,867.1	2,685.5	2,913.1				2,913.1
College of Earth Ocean&H	Envrnmt							
General Funds Appropriated S/F Non-Appropriated S/F	832.5	852.6	868.8	868.8				868.8
	832.5	852.6	868.8	868.8				868.8
College of Health Sciences								
General Funds Appropriated S/F Non-Appropriated S/F	553.6	575.2	591.8	591.8				591.8
	553.6	575.2	591.8	591.8				591.8
College of Engineering								
General Funds Appropriated S/F Non-Appropriated S/F	810.6	832.5	849.3	849.3				849.3
	810.6	832.5	849.3	849.3				849.3
College of Education&Hu	man Dev							
General Funds Appropriated S/F Non-Appropriated S/F	2,770.6	2,834.6	2,885.1	2,885.1				2,885.1
	2,770.6	2,834.6	2,885.1	2,885.1				2,885.1
Speech Pathology								
General Funds Appropriated S/F Non-Appropriated S/F	700.0							
rr · r	700.0							

HIGHER EDUCATION UNIVERSITY OF DELAWARE UNIVERSITY OF DELAWARE INTERNAL PROGRAM UNIT SUMMARY

90-01-01 Lines	FY 2019 Actual	FY 2020 Budget	FY 2021 Request	FY 2021 Base	Inflation & Volume Adjustment	Structural Changes	Enhance- ments	FY 2021
	Incluar	Duuget	Request	Dusc	rujustment	Changes	ments	Recommend
DE Center for Teacher E								
General Funds Appropriated S/F	150.0							
Non-Appropriated S/F	150.0							
Operations								
General Funds Appropriated S/F Non-Appropriated S/F	95,283.7	94,924.1	99,572.6	96,860.5				96,860.5
	95,283.7	94,924.1	99,572.6	96,860.5				96,860.5
Scholarships								
General Funds Appropriated S/F Non-Appropriated S/F	10,355.7	11,542.8	14,855.7	11,542.8			2,465.0	14,007.8
	10,355.7	11,542.8	14,855.7	11,542.8			2,465.0	14,007.8
Other Programs								
General Funds Appropriated S/F	742.0	761.0	773.8	773.8				773.8
Non-Appropriated S/F	742.0	761.0	773.8	773.8				773.8
Nursing Expansion								
General Funds Appropriated S/F Non-Appropriated S/F	247.3	247.3	247.3	247.3				247.3
rton rippropriated b/r	247.3	247.3	247.3	247.3				247.3
Summer Sch - Gifted & T	alented							
General Funds Appropriated S/F Non-Appropriated S/F	126.0							
II I	126.0							
Center for Economic Edu	ication							
General Funds Appropriated S/F Non-Appropriated S/F	203.3							
Non-Appropriated 5/1	203.3							
On-Line Periodicals								
General Funds Appropriated S/F	516.8							
Non-Appropriated S/F	516.8							
TOTAL								
TOTAL General Funds	123,256.1	123,247.1	131,482.5	125,457.5			2,465.0	127,922.5
Appropriated S/F Non-Appropriated S/F	501.5							
	123,757.6	123,247.1	131,482.5	125,457.5			2,465.0	127,922.5

HIGHER EDUCATION UNIVERSITY OF DELAWARE UNIVERSITY OF DELAWARE INTERNAL PROGRAM UNIT SUMMARY

90-01-01 Lines	FY 2019 Actual	FY 2020 Budget	FY 2021 Request	FY 2021 Base	Inflation & Volume Adjustment	Structural Changes	Enhance- ments	FY 2021 Recommend
IPU REVENUES								
General Funds								
Appropriated S/F								
Non-Appropriated S/F	501.5							
	501.5							
POSITIONS								
General Funds								
Appropriated S/F								
Non-Appropriated S/F								

BASE, INFLATION, STRUCTURAL CHANGES, ENHANCEMENTS AND ONE-TIME ITEMS

*Do not recommend inflation and volume adjustment of \$2,712.1 in Operations.

*Do not recommend structural changes of \$227.6 in College of Agriculture and Natural Resources and (\$227.6) in College of Arts and Sciences.

*Recommend enhancement of \$2,465.0 in Scholarships to reflect scholarship program expansion. Do not recommend additional enhancement of \$847.9 in Scholarships.

HIGHER EDUCATION UNIVERSITY OF DELAWARE DE GEOLOGICAL SURVEY INTERNAL PROGRAM UNIT SUMMARY

90-01-02					Inflation			
Lines	FY 2019 Actual	FY 2020 Budget	FY 2021 Request	FY 2021 Base	& Volume Adjustment	Structural Changes	Enhance- ments	FY 2021 Recommend
Operations								
General Funds Appropriated S/F Non-Appropriated S/F	1,846.9	1,929.9	1,986.2	1,965.3			20.9	1,986.2
	1,846.9	1,929.9	1,986.2	1,965.3			20.9	1,986.2
River Master Program								
General Funds Appropriated S/F Non-Appropriated S/F	127.3	127.3	127.3	127.3				127.3
	127.3	127.3	127.3	127.3				127.3
TOTAL								
General Funds Appropriated S/F Non-Appropriated S/F	1,974.2	2,057.2	2,113.5	2,092.6			20.9	2,113.5
ri r	1,974.2	2,057.2	2,113.5	2,092.6			20.9	2,113.5
IPU REVENUES								

General Funds

Appropriated S/F

Non-Appropriated S/F

POSITIONS

General Funds Appropriated S/F Non-Appropriated S/F

BASE, INFLATION, STRUCTURAL CHANGES, ENHANCEMENTS AND ONE-TIME ITEMS

*Recommend enhancement of \$20.9 in Operations to reflect projected salary needs.

HIGHER EDUCATION DELAWARE STATE UNIVERSITY APPROPRIATION UNIT SUMMARY

90-03-00		POSIT	TIONS			DOI	OLLARS		
Programs	FY 2019 Actual	FY 2020 Budget	FY 2021 Request	FY 2021 Recommend	FY 2019 Actual	FY 2020 Budget	FY 2021 Request	FY 2021 Recommend	
Operations									
General Funds Appropriated S/F					35,930.8	36,507.7	40,752.8	39,113.4	
Non-Appropriated S/F					41,049.4	87,679.2	87,679.2	87,679.2	
					76,980.2	124,186.9	128,432.0		
Sponsored Programs and	d Research								
General Funds									
Appropriated S/F									
Non-Appropriated S/F					10,865.3	39,878.8	39,878.8	39,878.8	
					10,865.3	39,878.8	39,878.8	39,878.8	
TOTAL									
General Funds					35,930.8	36,507.7	40,752.8	39,113.4	
Appropriated S/F									
Non-Appropriated S/F					51,914.7	127,558.0	127,558.0	127,558.0	
					87,845.5	164,065.7	168,310.8	166,671.4	

HIGHER EDUCATION DELAWARE STATE UNIVERSITY OPERATIONS INTERNAL PROGRAM UNIT SUMMARY

90-03-01					Inflation	<i>a</i>		
Lines	FY 2019 Actual	FY 2020 Budget	FY 2021 Request	FY 2021 Base	& Volume Adjustment	Structural Changes	Enhance- ments	FY 2021 Recommend
Personnel Costs								
General Funds								
Appropriated S/F								
Non-Appropriated S/F	40,521.5	40,520.9	40,520.9	40,520.9				40,520.9
Turnel	40,521.5	40,520.9	40,520.9	40,520.9				40,520.9
Travel								
General Funds Appropriated S/F								
Non-Appropriated S/F		1,283.9	1,283.9	1,283.9				1,283.9
Non-Appropriated 5/1		1,283.9	1,283.9	1,283.9				1,283.9
Contractual Services		-,	-,	-,				_,
General Funds								
Appropriated S/F								
Non-Appropriated S/F	507.1	25,792.0	25,792.0	25,792.0				25,792.0
	507.1	25,792.0	25,792.0	25,792.0				25,792.0
Energy								
General Funds	2,168.3	2,195.9	2,195.9	2,195.9				2,195.9
Appropriated S/F								
Non-Appropriated S/F								
	2,168.3	2,195.9	2,195.9	2,195.9				2,195.9
Supplies and Materials								
General Funds								
Appropriated S/F								
Non-Appropriated S/F		438.9	438.9	438.9				<u>438.9</u> 438.9
Conital Outlay		438.9	438.9	438.9				430.9
Capital Outlay								
General Funds Appropriated S/F								
Non-Appropriated S/F	20.8							
Non-Appropriated 5/1	20.8							
Debt Service								
General Funds								
Appropriated S/F								
Non-Appropriated S/F		7,342.0	7,342.0	7,342.0				7,342.0
		7,342.0	7,342.0	7,342.0				7,342.0
Other Items								
General Funds								
Appropriated S/F								
Non-Appropriated S/F		12,301.5	12,301.5	12,301.5				12,301.5
a		12,301.5	12,301.5	12,301.5				12,301.5
Cooperative Forestry								
General Funds							88.8	88.8
Appropriated S/F								
Non-Appropriated S/F							88.8	8 88.8
							00.0	. 00.0

HIGHER EDUCATION DELAWARE STATE UNIVERSITY OPERATIONS INTERNAL PROGRAM UNIT SUMMARY

90-03-01	FY 2019	FY 2020	FY 2021	FY 2021	Inflation & Volume	Structural	Enhance-	
Lines	FY 2019 Actual	FY 2020 Budget	FY 2021 Request	FY 2021 Base	& volume Adjustment	Changes	Ennance- ments	FY 2021 Recommend
Operations								
General Funds Appropriated S/F Non-Appropriated S/F	28,800.1	29,059.5	31,026.5	29,588.7			730.2	30,318.9
rion rippropriated b/r	28,800.1	29,059.5	31,026.5	29,588.7			730.2	30,318.9
Aid to Needy Students								
General Funds Appropriated S/F Non-Appropriated S/F	2,057.4	2,057.4	2,057.4	2,057.4				2,057.4
Non-Appropriated 5/1	2,057.4	2,057.4	2,057.4	2,057.4				2,057.4
Work Study								
General Funds Appropriated S/F Non-Appropriated S/F	211.8	211.7	211.7	211.7				211.7
	211.8	211.7	211.7	211.7				211.7
Academic Incentive								
General Funds Appropriated S/F Non-Appropriated S/F	50.0	50.0	50.0	50.0				50.0
rton rippropriated b/r	50.0	50.0	50.0	50.0				50.0
Cooperative Extension								
General Funds Appropriated S/F Non-Appropriated S/F	566.4	566.5	1,266.5	566.5			622.3	1,188.8
II I	566.4	566.5	1,266.5	566.5			622.3	1,188.8
Cooperative Research								
General Funds Appropriated S/F Non-Appropriated S/F	644.4	650.8	1,450.8	650.8			635.2	1,286.0
	644.4	650.8	1,450.8	650.8			635.2	1,286.0
Mishoe Scholarships								
General Funds Appropriated S/F Non-Appropriated S/F	50.0	50.0	50.0	50.0				50.0
	50.0	50.0	50.0	50.0				50.0
Title VI Compliance								
General Funds Appropriated S/F Non-Appropriated S/F	220.0	220.0	220.0	220.0				220.0
	220.0	220.0	220.0	220.0				220.0
Athletic Grant								
General Funds Appropriated S/F Non-Appropriated S/F	133.1	225.4	457.8	225.4				225.4

HIGHER EDUCATION DELAWARE STATE UNIVERSITY OPERATIONS INTERNAL PROGRAM UNIT SUMMARY

90-03-01					Inflation			
Lines	FY 2019 Actual	FY 2020 Budget	FY 2021 Request	FY 2021 Base	& Volume Adjustment	Structural Changes	Enhance- ments	FY 2021
		Ð	1		U	8		Recommend
General Scholarships								
General Funds Appropriated S/F Non-Appropriated S/F	786.0	786.0	786.0	786.0				786.0
	786.0	786.0	786.0	786.0				786.0
Nursing Expansion								
General Funds Appropriated S/F Non-Appropriated S/F	243.3	434.5	980.2	434.5				434.5
Non-Appropriated 5/1	243.3	434.5	980.2	434.5				434.5
TOTAL								
General Funds Appropriated S/F	35,930.8	36,507.7	40,752.8	37,036.9			2,076.5	39,113.4
Non-Appropriated S/F	41,049.4	87,679.2	87,679.2	87,679.2				87,679.2
	76,980.2	124,186.9	128,432.0	124,716.1			2,076.5	126,792.6
IPU REVENUES								
General Funds								
Appropriated S/F								
Non-Appropriated S/F	40,875.1	87,679.2	87,679.2	87,679.2				87,679.2
-	40,875.1	87,679.2	87,679.2	87,679.2				87,679.2
POSITIONS								
General Funds Appropriated S/F								

Non-Appropriated S/F

BASE, INFLATION, STRUCTURAL CHANGES, ENHANCEMENTS AND ONE-TIME ITEMS

*Recommend enhancements of \$88.8 in Cooperative Forestry, \$622.3 in Cooperative Extension, and \$635.2 in Cooperative Research for grant matching; \$53.7 in Operations for Trauma Certificate Program; \$350.8 in Operations for Teacher Retention Program; \$325.7 in Operations for Disability Resource Center expansion. Do not recommend additional enhancements of \$707.6 in Operations, \$77.7 in Cooperative Extension, \$164.8 in Cooperative Research, \$232.4 in Athletic Grant, and \$545.7 in Nursing Expansion.

HIGHER EDUCATION DELAWARE STATE UNIVERSITY SPONSORED PROGRAMS AND RESEARCH INTERNAL PROGRAM UNIT SUMMARY

90-03-05					Inflation			
Lines	FY 2019 Actual	FY 2020 Budget	FY 2021 Request	FY 2021 Base	& Volume Adjustment	Structural Changes	Enhance- ments	FY 2021 Recommend
Personnel Costs								
General Funds Appropriated S/F								
Non-Appropriated S/F	10,212.4	19,095.6	19,095.6	19,095.6				19,095.6
	10,212.4	19,095.6	19,095.6	19,095.6				19,095.6
Contractual Services								
General Funds Appropriated S/F								
Non-Appropriated S/F	652.9	20,783.2	20,783.2	20,783.2				20,783.2
	652.9	20,783.2	20,783.2	20,783.2				20,783.2
TOTAL								
General Funds Appropriated S/F								
Non-Appropriated S/F	10,865.3	39,878.8	39,878.8	39,878.8				39,878.8
	10,865.3	39,878.8	39,878.8	39,878.8				39,878.8
IPU REVENUES								
General Funds Appropriated S/F								
Non-Appropriated S/F	7,955.5	39,878.8	39,878.8	39,878.8				39,878.8
	7,955.5	39,878.8	39,878.8	39,878.8				39,878.8
POSITIONS								
General Funds								
Appropriated S/F								
Non-Appropriated S/F								

BASE, INFLATION, STRUCTURAL CHANGES, ENHANCEMENTS AND ONE-TIME ITEMS

*Recommend base funding to maintain Fiscal Year 2020 level of service.

HIGHER EDUCATION DELAWARE TECHNICAL COMMUNITY COLLEGE APPROPRIATION UNIT SUMMARY

90-04-00		POSIT	IONS			DOI	LLARS	
Programs	FY 2019 Actual	FY 2020 Budget	FY 2021 Request	FY 2021 Recommend	FY 2019 Actual	FY 2020 Budget	FY 2021 Request	FY 2021 Recommend
Office of the President								
General Funds Appropriated S/F	53.0	60.0	57.0) 57.0	7,992.8	12,699.3	14,131.0	14,130.9
Non-Appropriated S/F	42.0	42.0	42.0	42.0	44,495.7	45,427.9	46,433.8	46,433.8
	95.0	102.0	99.0	99.0	52,488.5	58,127.2	60,564.8	
Owens Campus								
General Funds Appropriated S/F	218.0	218.0	219.0	219.0	22,559.0	21,951.1	22,570.8	22,570.8
Non-Appropriated S/F	76.0	76.0	76.0	76.0	20,232.1	22,425.9	20,675.2	20,675.2
	294.0	294.0	295.0	295.0	42,791.1	44,377.0	43,246.0	43,246.0
George Campus								
General Funds Appropriated S/F	161.0	161.0	166.0	166.0	16,623.2	15,801.2	16,687.5	16,687.5
Non-Appropriated S/F	71.0	71.0	71.0) 71.0	13,554.9	14,765.6	14,533.6	14,533.6
	232.0	232.0	237.0	237.0	30,178.1	30,566.8	31,221.1	31,221.1
Stanton Campus								
General Funds Appropriated S/F	204.0	202.0	197.0) 197.0	20,861.5	20,016.3	19,908.3	19,908.3
Non-Appropriated S/F	77.0	76.0	76.0	76.0	17,131.0	20,026.6	19,469.8	19,469.8
	281.0	278.0	273.0	273.0	37,992.5	40,042.9	39,378.1	39,378.1
Terry Campus								
General Funds Appropriated S/F	152.0	152.0	154.0) 154.0	15,827.4	14,398.8	14,924.8	14,924.9
Non-Appropriated S/F	94.0	95.0	95.0	95.0	14,495.2	15,750.2	16,922.1	16,922.1
	246.0	247.0	249.0	249.0	30,322.6	30,149.0	31,846.9	31,847.0
TOTAL								
General Funds Appropriated S/F	788.0	793.0	793.0) 793.0	83,863.9	84,866.7	88,222.4	88,222.4
Non-Appropriated S/F	360.0	360.0	360.0	360.0	109,908.9	118,396.2	118,034.5	118,034.5
	1,148.0	1,153.0	1,153.0	1,153.0	193,772.8	203,262.9	206,256.9	206,256.9

HIGHER EDUCATION DELAWARE TECHNICAL COMMUNITY COLLEGE OFFICE OF THE PRESIDENT INTERNAL PROGRAM UNIT SUMMARY

90-04-01					Inflation			
Lines	FY 2019 Actual	FY 2020 Budget	FY 2021 Request	FY 2021 Base	& Volume Adjustment	Structural Changes	Enhance- ments	FY 2021 Recommend
Personnel Costs								
General Funds Appropriated S/F	6,209.9	10,877.1	12,308.8	11,042.5		-272.8	1,539.0	12,308.7
Non-Appropriated S/F	3,203.6 9,413.5	3,653.1 14,530.2	3,786.0	3,786.0		-272.8	1,539.0	<u>3,786.0</u> 16,094.7
Travel	9,110.0	11,000.2	10,09 1.0	11,020.5		272.0	1,559.0	10,05 10
General Funds Appropriated S/F								
Non-Appropriated S/F	92.8	<u> </u>	<u> </u>	150.0 150.0				<u> </u>
Contractual Services)2.0	150.0	150.0	150.0				12000
General Funds Appropriated S/F								
Non-Appropriated S/F	40,244.7	39,737.7	40,610.7	40,610.7				40,610.7
	40,244.7	39,737.7	40,610.7	40,610.7				40,610.7
Energy								
General Funds Appropriated S/F								
Non-Appropriated S/F	$\frac{36.4}{36.4}$	$\frac{45.0}{45.0}$	$\frac{45.0}{45.0}$	45.0				45.0
Supplies and Materials	30.4	43.0	43.0	43.0				45.0
General Funds Appropriated S/F								
Non-Appropriated S/F	676.4	1,087.1	1,087.1	1,087.1				1,087.1
	676.4	1,087.1	1,087.1	1,087.1				1,087.1
Capital Outlay General Funds Appropriated S/F								
Non-Appropriated S/F	219.5	695.0	695.0	695.0				695.0
1 (on 1 1pp1 op1 area 5/1	219.5	695.0	695.0	695.0				695.0
Other Items								
General Funds Appropriated S/F								
Non-Appropriated S/F	22.3	60.0	60.0	60.0				60.0
	22.3	60.0	60.0	60.0				60.0
Aid to Needy Students		20.2	20.2	20.2				20.2
General Funds Appropriated S/F Non-Appropriated S/F		39.3	39.3	39.3				39.3
rpropriation b/1		39.3	39.3	39.3				39.3
Academic Incentive								
General Funds Appropriated S/F	50.0	50.0	50.0	50.0				50.0
Non-Appropriated S/F								
	50.0	50.0	50.0	50.0				50.0

HIGHER EDUCATION DELAWARE TECHNICAL COMMUNITY COLLEGE OFFICE OF THE PRESIDENT INTERNAL PROGRAM UNIT SUMMARY

90-04-01					Inflation			
	FY 2019	FY 2020	FY 2021	FY 2021	& Volume	Structural	Enhance-	FY 2021
Lines	Actual	Budget	Request	Base	Adjustment	Changes	ments	Recommend
Associate in Arts Pgm - A	Academic							
General Funds Appropriated S/F Non-Appropriated S/F	1,496.9	1,496.9	1,496.9	1,496.9				1,496.9
II I	1,496.9	1,496.9	1,496.9	1,496.9				1,496.9
Associate in Arts Pgm - (Operations							
General Funds Appropriated S/F Non-Appropriated S/F	236.0	236.0	236.0	236.0				236.0
	236.0	236.0	236.0	236.0				236.0
TOTAL								
General Funds Appropriated S/F	7,992.8	12,699.3	14,131.0	12,864.7		-272.8	1,539.0	14,130.9
Non-Appropriated S/F	44,495.7	45,427.9	46,433.8	46,433.8				46,433.8
	52,488.5	58,127.2	60,564.8	59,298.5		-272.8	1,539.0	60,564.7
IPU REVENUES General Funds Appropriated S/F								
Non-Appropriated S/F	45,496.5	46,000.0	46,500.0	46,500.0				46,500.0
	45,496.5	46,000.0	46,500.0	46,500.0				46,500.0
POSITIONS								
General Funds Appropriated S/F	53.0	60.0	57.0	57.0				57.0
Non-Appropriated S/F	42.0	42.0	42.0	42.0				42.0
	95.0	102.0	99.0	99.0				99.0

BASE, INFLATION, STRUCTURAL CHANGES, ENHANCEMENTS AND ONE-TIME ITEMS

*Base adjustments include (3.0) FTEs (2.0 Instructor and 1.0 Administrative Assistant I) to address critical workforce needs; and \$60.0 in Personnel Costs to annualize 1.0 FTE for the Bachelor of Science in Nursing program.

*Recommend structural changes of (\$110.7) in Personnel Costs to Owens Campus (90-04-02) and (\$162.1) in Personnel Costs to Terry Campus (90-04-06) to reflect projected expenditures.

*Recommend enhancement of \$1,539.0 in Personnel Costs for compensation stabilization plan.

HIGHER EDUCATION DELAWARE TECHNICAL COMMUNITY COLLEGE OWENS CAMPUS INTERNAL PROGRAM UNIT SUMMARY

90-04-02					Inflation			
	FY 2019	FY 2020	FY 2021	FY 2021	& Volume	Structural	Enhance-	FY 2021
Lines	Actual	Budget	Request	Base	Adjustment	Changes	ments	Recommend
Personnel Costs								
General Funds	21,973.2	21,501.9	22,121.6	22,010.9		110.7		22,121.6
Appropriated S/F	<u> </u>	, · -	,	,				,
Non-Appropriated S/F	10,208.3	11,198.2	11,127.4	11,127.4				11,127.4
	32,181.5	32,700.1	33,249.0	33,138.3		110.7		33,249.0
Travel								
General Funds								
Appropriated S/F								
Non-Appropriated S/F	35.2	59.9	41.4	41.4				41.4
	35.2	59.9	41.4	41.4				41.4
Contractual Services								
General Funds								
Appropriated S/F								
Non-Appropriated S/F	5,520.1	5,769.7	5,669.1	5,669.1				5,669.1
II I	5,520.1	5,769.7	5,669.1	5,669.1				5,669.1
Energy								
General Funds								
Appropriated S/F								
Non-Appropriated S/F	868.6	800.0	890.3	890.3				890.3
	868.6	800.0	890.3	890.3				890.3
Supplies and Materials								
General Funds								
Appropriated S/F								
Non-Appropriated S/F	1,739.5	3,458.1	2,239.3	2,239.3				2,239.3
	1,739.5	3,458.1	2,239.3	2,239.3				2,239.3
Capital Outlay								
General Funds								
Appropriated S/F								
Non-Appropriated S/F	44.6	430.0	257.7	257.7				257.7
II I	44.6	430.0	257.7	257.7				257.7
Other Items								
General Funds								
Appropriated S/F								
Non-Appropriated S/F	1,815.8	710.0	450.0	450.0				450.0
	1,815.8	710.0	450.0	450.0				450.0
Grants								
General Funds	59.2	48.2	48.2	48.2				48.2
Appropriated S/F								
Non-Appropriated S/F								
	59.2	48.2	48.2	48.2				48.2
Work Study								
General Funds	37.0	31.2	31.2	31.2				31.2
Appropriated S/F								
Non-Appropriated S/F								
· · ·	37.0	31.2	31.2	31.2				31.2

HIGHER EDUCATION DELAWARE TECHNICAL COMMUNITY COLLEGE OWENS CAMPUS INTERNAL PROGRAM UNIT SUMMARY

90-04-02					Inflation			
Lines	FY 2019 Actual	FY 2020 Budget	FY 2021 Request	FY 2021 Base	& Volume Adjustment	Structural Changes	Enhance- ments	FY 2021 Recommend
Aid to Needy Students								
General Funds Appropriated S/F Non-Appropriated S/F	254.6	244.8	244.8	244.8				244.8
	254.6	244.8	244.8	244.8				244.8
Environmental Training								
General Funds Appropriated S/F Non-Appropriated S/F	125.1	125.0	125.0	125.0				125.0
	125.1	125.0	125.0	125.0				125.0
Early Childhood Assistan	ce							
General Funds Appropriated S/F	109.9							
Non-Appropriated S/F	109.9							_
TOTAL								_
General Funds Appropriated S/F	22,559.0	21,951.1	22,570.8	22,460.1		110.7		22,570.8
Non-Appropriated S/F	20,232.1	22,425.9	20,675.2	20,675.2				20,675.2
	42,791.1	44,377.0	43,246.0	43,135.3		110.7		43,246.0
IPU REVENUES								
General Funds Appropriated S/F								
Non-Appropriated S/F	21,854.3	23,000.0	23,000.0	23,000.0				23,000.0
	21,854.3	23,000.0	23,000.0	23,000.0				23,000.0
POSITIONS								
General Funds Appropriated S/F	218.0	218.0	219.0	219.0				219.0
Non-Appropriated S/F	76.0	76.0	76.0	76.0				76.0
	294.0	294.0	295.0	295.0				295.0

BASE, INFLATION, STRUCTURAL CHANGES, ENHANCEMENTS AND ONE-TIME ITEMS

*Base adjustments include 1.0 FTE Instructor to address critical workforce needs.

*Recommend structural change of \$110.7 in Personnel Costs from Office of the President (90-04-01) to reflect projected expenditures.

HIGHER EDUCATION DELAWARE TECHNICAL COMMUNITY COLLEGE GEORGE CAMPUS INTERNAL PROGRAM UNIT SUMMARY

$\begin{array}{c c c c c c c c c c c c c c c c c c c $	90-04-04					Inflation		
	Lines							
$\begin{array}{c ccccccccccccccccccccccccccccccccccc$	Personnel Costs							
Non-Appropriated S/F 5.790.1 7.000.6 6.394.3 6.394.3 6.394.3 Taxel 21,753.7 22,136.6 22,416.6 553.9 22,416.4 General Funds Appropriated S/F 26.2 22.2 27.8 27.8 27.4 Contractual Services General Funds 392.8 392.8 392.8 392.8 392.8 392.4 Non-Appropriated S/F 4.583.8 4.299.8 4.731.6 4.731.6 4.731.6 Non-Appropriated S/F 4.583.8 4.299.8 4.731.6 4.731.6 4.731.6 Contractual Services General Funds 524.3 555.0 530.0 530.0 530.0 General Funds Appropriated S/F 524.3 555.0 530.0 530.0 530.0 Supplies and Materials General Funds Appropriated S/F 1.249.4 1.400.5 1.303.4 1.303.4 1.303.4 Cherent Funds Appropriated S/F 1.249.4 1.400.5 1.303.4 1.303.4 1.303.4 1.303.4 Contractual S/F 1.249.4 1.400.5 1.303.4 1.303.4 1.303.4 </td <td></td> <td>15,963.6</td> <td>15,136.0</td> <td>16,022.3</td> <td>15,468.4</td> <td></td> <td>553.9</td> <td>16,022.3</td>		15,963.6	15,136.0	16,022.3	15,468.4		553.9	16,022.3
Travel General Funds Appropriated S/F Non-Appropriated S/F Z 22.2 27.8 Z 7.8 Contractual Services General Funds Appropriated S/F Non-Appropriated S/F S 22.4.3 S 55.0 S 30.0 S 30.0 <							553.9	<u>6,394.3</u> 22,416.6
General Funds Appropriated S/F 26.2 22.2 27.8 27.8 27.8 Contractual Services General Funds 392.8 392.8 392.8 392.8 Mon-Appropriated S/F 4.583.8 4.299.8 4.731.6 4.731.6 Mon-Appropriated S/F 4.583.8 4.299.8 4.731.6 4.731.4 Appropriated S/F 4.976.6 4.692.6 5.124.4 5.124.4 Energy General Funds Appropriated S/F 524.3 555.0 530.0 Supplies and Materials General Funds Appropriated S/F 1.249.4 1.400.5 1.303.4 1.303.4 1.303.4 Contractual S/F Non-Appropriated S/F Non-Appropriated S/F Non-Appropriated S/F 1.303.4 1.303.4 1.303.4 General Funds Appropriated S/F 1.249.4 1.400.5 1.303.4 1.303.4 1.303.4 General Funds Appropriated S/F 1.249.4 1.400.5 1.66.5 166.5 166.5 General Funds Appropriated S/F 1.249.4 1.400.5 1.380.0 1.380.0 1.380.0 General Funds	Travel		,	,	,			,
Non-Appropriated S/F 26.2 22.2 27.8 27.8 27.8 Contractual Services 27.8 27.	General Funds							
Contractual Services 392.8 392.8 392.8 392.8 392.4 Appropriated S/F $4.583.8$ $4.299.8$ $4.731.6$ $4.731.6$ $4.731.4$ $5.124.4$ $5.130.0$ $5.30.0$ $5.30.0$		26.2	22.2	27.8	27.8			27.8
General Funds 392.8 392.8 392.8 392.8 392.8 392.4 Appropriated S/F $4.583.8$ $4.299.8$ $4.731.6$ $4.731.6$ $4.731.6$ Energy General Funds $Appropriated S/F$ $5.124.4$ $5.124.4$ $5.124.4$ Supplies and Materials General Funds $Appropriated S/F$ 524.3 555.0 530.0 530.0 Supplies and Materials General Funds $Appropriated S/F$ $1.249.4$ $1.400.5$ $1.303.4$ $1.303.4$ $1.303.4$ General Funds $Appropriated S/F$ $1.249.4$ $1.400.5$ $1.303.4$ $1.303.4$ $1.303.4$ General Funds $Appropriated S/F$ $1.249.4$ $1.400.5$ $1.303.4$ $1.303.4$ $1.303.4$ General Funds $Appropriated S/F$ 53.9 167.5 166.5 166.5 166.5 166.5 Other Items 39.9 32.5 32.5 32.5 32.5 32.5 32.5 General Funds 39.9 32.5 32.5 32.5 32.5 32.5 32.5		26.2	22.2	27.8	27.8			27.8
Appropriated S/F 4.583.8 4.299.8 4.731.6 4.731.6 4.731.6 Non-Appropriated S/F 4.976.6 4.692.6 5,124.4 5,124.4 5,124.4 Energy General Funds Appropriated S/F 552.0 530.0 530.0 530.0 Suppropriated S/F 524.3 555.0 530.0 530.0 530.0 530.0 Suppropriated S/F 524.3 555.0 530.0 530.0 530.0 530.0 Suppropriated S/F 524.3 555.0 530.0 530.0 530.0 530.0 Suppropriated S/F 1.249.4 1.400.5 1.303.4 1.303.4 1.303.4 1.303.4 Operating Undusy General Funds Appropriated S/F 1.249.4 1.400.5 1.303.4 1.303.4 1.303.4 Operating Undusy General Funds Appropriated S/F 1.249.4 1.400.5 1.66.5 166.5 166.5 Other Items General Funds Appropriated S/F 1.327.2 1.320.0 1.380.0 1.380.0 1.380.0 I_327.2 1.320.0 1.380.0 1.380.0 1.380	Contractual Services							
Non-Appropriated S/F $4.583.8$ $4.299.8$ $4.731.6$ $4.731.6$ $4.731.6$ Energy General Funds $5,124.4$ $5,124.4$ $5,124.4$ $5,124.4$ General Funds Appropriated S/F 524.3 555.0 530.0 530.0 Supplies and Materials General Funds 524.3 555.0 530.0 530.0 Supplies and Materials General Funds $Appropriated S/F$ $1.249.4$ $1.400.5$ $1.303.4$ $1.303.4$ Non-Appropriated S/F $1.249.4$ $1.400.5$ $1.303.4$ $1.303.4$ $1.303.4$ Orapital Outlay General Funds $Appropriated S/F$ $1.249.4$ $1.400.5$ $1.66.5$ 166.5 166.5 Other Items General Funds $Appropriated S/F$ $1.327.2$ $1.320.0$ $1.380.0$ $1.380.0$ $1.380.0$ Non-Appropriated S/F $1.327.2$ $1.320.0$ $1.380.0$ $1.380.0$ $1.380.0$ General Funds 39.9 32.5 32.5 32.5 32.5 32.5 Mon-Appropriated S/F $$		392.8	392.8	392.8	392.8			392.8
Image: Constraint of the second state of the second st		1 592 9	4 200 8	1 721 6	17216			4 721 6
Energy General Funds Appropriated S/F S55.0 S30.0 S	Non-Appropriated S/F							
General Funds Appropriated S/F 524.3 555.0 530.0 530.0 Supplies and Materials General Funds Appropriated S/F $1,249.4$ $1,400.5$ $1,303.4$ $1,303.4$ Non-Appropriated S/F $1,249.4$ $1,400.5$ $1,303.4$ $1,303.4$ $1,303.4$ Non-Appropriated S/F $1,249.4$ $1,400.5$ $1,303.4$ $1,303.4$ $1,303.4$ Capital Outlay General Funds $1,249.4$ $1,400.5$ $1,303.4$ $1,303.4$ $1,303.4$ General Funds 39.9 167.5 166.5 166.5 166.5 Other Hems General Funds 39.9 167.5 166.5 166.5 166.5 General Funds 39.9 32.5 32.5 32.5 32.5 General Funds 39.9 32.5 32.5 32.5 32.5 General Funds 39.9 32.5 32.5 32.5 32.5 Mon-Appropriated S/F 39.9 32.5 32.5 32.5 32.5 General Funds 39.9 32.5 32.5 <td< td=""><td>Energy</td><td>1,970.0</td><td>1,092.0</td><td>5,121</td><td>5,12111</td><td></td><td></td><td>.,</td></td<>	Energy	1,970.0	1,092.0	5,121	5,12111			.,
$\begin{array}{c ccccccccccccccccccccccccccccccccccc$	General Funds							
Supplies and Materials Image: General Funds Appropriated S/F Image: Im		524.3	555.0	530.0	530.0			530.0
General Funds Appropriated S/F 1,249.4 1,400.5 1,303.4 <t< td=""><td></td><td>524.3</td><td>555.0</td><td>530.0</td><td>530.0</td><td></td><td></td><td>530.0</td></t<>		524.3	555.0	530.0	530.0			530.0
Appropriated S/F 1,249.4 1,400.5 1,303.4 1,30	Supplies and Materials							
Image: Non-Appropriated S/F 1,249.4 1,400.5 1,303.4 1,303.4 1,303.4 Capital Outlay General Funds Appropriated S/F 166.5 166.5 166.5 Non-Appropriated S/F 53.9 167.5 166.5 166.5 166.5 Other Items General Funds 1,327.2 1,320.0 1,380.0 1,380.0 1,380.0 Non-Appropriated S/F 1,327.2 1,320.0 1,380.0 1,380.0 1,380.0 Non-Appropriated S/F 1,327.2 1,320.0 1,380.0 1,380.0 1,380.0 General Funds 39.9 32.5 32.5 32.5 32.5 Mon-Appropriated S/F 39.9 32.5 32.5 32.5 32.5 Mon-Appropriated S/F 39.9 32.5 32.5 32.5 32.5 32.5 Work Study General Funds 17.3 40.1 40.1 40.1 40.1 Appropriated S/F								
General Funds Appropriated S/F 53.9 167.5 166.5 166.5 166.5 Non-Appropriated S/F 53.9 167.5 166.5 166.5 166.5 166.5 Other Items General Funds Appropriated S/F 1,327.2 1,320.0 1,380.0 1,380.0 1,380.0 Non-Appropriated S/F Non-Appropriated S/F 1,327.2 1,320.0 1,380.0 1,380.0 1,380.0 Grants General Funds 39.9 32.5 32.5 32.5 32.5 Mon-Appropriated S/F 39.9 32.5 32.5 32.5 32.5 Work Study General Funds 17.3 40.1 40.1 40.1 Appropriated S/F	Non-Appropriated S/F							<u> </u>
Non-Appropriated S/F 53.9 167.5 166.5 168.5 1380.0 $1,380.0$ $1,380.0$ $1,380.0$ $1,380.0$ $1,380.0$ $1,380.0$ $1,380.5$ 32.5	General Funds							
53.9 167.5 166.5 166.5 Other Items General Funds Appropriated S/F 1,327.2 1,320.0 1,380.0		53.9	167.5	166.5	166.5			166.5
General Funds Appropriated S/F 1,327.2 1,320.0 1,380.0 1,380.0 1,380.0 Non-Appropriated S/F 1,327.2 1,320.0 1,380.0 1,380.0 1,380.0 Grants General Funds 39.9 32.5 32.5 32.5 32.5 Mon-Appropriated S/F		53.9	167.5	166.5	166.5			166.5
Non-Appropriated S/F 1,327.2 1,320.0 1,380.0 <td>General Funds</td> <td></td> <td></td> <td></td> <td></td> <td></td> <td></td> <td></td>	General Funds							
Image: Non-Appropriated S/F		1,327.2	1,320.0	1,380.0	1,380.0			1,380.0
General Funds 39.9 32.5 32.5 32.5 32.5 Appropriated S/F		1,327.2	1,320.0	1,380.0	1,380.0			1,380.0
Appropriated S/F	Grants							
39.9 32.5 <th< td=""><td>Appropriated S/F</td><td>39.9</td><td>32.5</td><td>32.5</td><td>32.5</td><td></td><td></td><td>32.5</td></th<>	Appropriated S/F	39.9	32.5	32.5	32.5			32.5
General Funds 17.3 40.1 40.1 40.1 40.1 Appropriated S/F		39.9	32.5	32.5	32.5			32.5
Appropriated S/F								
	Appropriated S/F	17.3	40.1	40.1	40.1			40.1
	mon-Appropriated S/F	17.3	40.1	40.1	40.1			40.1

HIGHER EDUCATION DELAWARE TECHNICAL COMMUNITY COLLEGE GEORGE CAMPUS INTERNAL PROGRAM UNIT SUMMARY

90-04-04					Inflation			
Lines	FY 2019 Actual	FY 2020 Budget	FY 2021 Request	FY 2021 Base	& Volume Adjustment	Structural Changes	Enhance- ments	FY 2021 Recommend
Aid to Needy Students								
General Funds Appropriated S/F Non-Appropriated S/F	209.6	199.8	199.8	199.8				199.8
Tion Appropriated 6/1	209.6	199.8	199.8	199.8				199.8
TOTAL								
General Funds Appropriated S/F	16,623.2	15,801.2	16,687.5	16,133.6		553.9		16,687.5
Non-Appropriated S/F	13,554.9	14,765.6	14,533.6	14,533.6				14,533.6
	30,178.1	30,566.8	31,221.1	30,667.2		553.9		31,221.1
IPU REVENUES								
General Funds Appropriated S/F	1.3							
Non-Appropriated S/F	15,356.9	18,000.0	15,856.9	15,856.9				15,856.9
	15,358.2	18,000.0	15,856.9	15,856.9				15,856.9
POSITIONS								
General Funds Appropriated S/F	161.0	161.0	166.0	161.0		5.0		166.0
Non-Appropriated S/F	71.0	71.0	71.0	71.0				71.0
	232.0	232.0	237.0	232.0		5.0		237.0

BASE, INFLATION, STRUCTURAL CHANGES, ENHANCEMENTS AND ONE-TIME ITEMS

*Recommend structural change of \$553.9 in Personnel Costs and 5.0 FTEs from Stanton Campus (90-04-05) to reflect new organizational structure.

HIGHER EDUCATION DELAWARE TECHNICAL COMMUNITY COLLEGE STANTON CAMPUS INTERNAL PROGRAM UNIT SUMMARY

Lines	FY 2019 Actual	FY 2020	FY 2021	FY 2021	8- Val	C4	F . 1	
D		Budget	Request	Base	& Volume Adjustment	Structural Changes	Enhance- ments	FY 2021 Recommend
Personnel Costs								
General Funds Appropriated S/F	20,620.4	19,762.9	19,654.9	20,208.8		-553.9		19,654.9
Non-Appropriated S/F	<u>6,972.5</u> 27,592.9	9,034.2	8,213.0 27,867.9	8,213.0 28,421.8		-553.9		<u> </u>
Travel	21,392.9	20,797.1	27,007.9	20,421.0		-555.9		21,001.3
General Funds Appropriated S/F								
Non-Appropriated S/F	36.4	38.1 38.1	<u> </u>	37.6				37.6
Contractual Services	50.4	50.1	57.0	57.0				5710
General Funds Appropriated S/F								
Non-Appropriated S/F	6,138.6	5,781.3	6,331.2	6,331.2				6,331.2
Energy	6,138.6	5,781.3	6,331.2	6,331.2				6,331.2
General Funds Appropriated S/F								
Non-Appropriated S/F	<u> </u>	550.0	<u>550.0</u> - 550.0	550.0				550.0
Supplies and Materials General Funds Appropriated S/F								
Non-Appropriated S/F	<u>1,615.3</u> 1,615.3	1,523.0	$\frac{1,654.0}{1,654.0}$	1,654.0 1,654.0				<u> </u>
Capital Outlay General Funds Appropriated S/F		-						
Non-Appropriated S/F	$\frac{233.8}{233.8}$.	1,500.0	$\frac{1,077.0}{1,077.0}$.	1,077.0				1,077.0
Other Items General Funds Appropriated S/F	233.8	1,500.0	1,077.0	1,077.0				1,077.0
Non-Appropriated S/F	1,606.6	1,600.0	1,607.0	1,607.0				1,607.0
~ .	1,606.6	1,600.0	1,607.0	1,607.0				1,607.0
Grants General Funds Appropriated S/F	33.8	27.5	27.5	27.5				27.5
Non-Appropriated S/F	33.8	27.5	27.5	27.5				27.5
Work Study								
General Funds Appropriated S/F Non-Appropriated S/F	12.7	41.1	41.1	41.1				41.1
Ton Appropriated 5/1	12.7	41.1	41.1	41.1				41.1

HIGHER EDUCATION DELAWARE TECHNICAL COMMUNITY COLLEGE STANTON CAMPUS INTERNAL PROGRAM UNIT SUMMARY

90-04-05					Inflation			
Lines	FY 2019 Actual	FY 2020 Budget	FY 2021 Request	FY 2021 Base	& Volume Adjustment	Structural Changes	Enhance- ments	FY 2021 Recommend
Aid to Needy Students								
General Funds Appropriated S/F Non-Appropriated S/F	194.6	184.8	184.8	184.8				184.8
Non-Appropriated 5/1	194.6	184.8	184.8	184.8				184.8
TOTAL								
General Funds Appropriated S/F	20,861.5	20,016.3	19,908.3	20,462.2		-553.9		19,908.3
Non-Appropriated S/F	17,131.0	20,026.6	19,469.8	19,469.8				19,469.8
	37,992.5	40,042.9	39,378.1	39,932.0		-553.9		39,378.1
IPU REVENUES								
General Funds Appropriated S/F								
Non-Appropriated S/F	19,518.2	23,000.0	20,018.2	20,018.2				20,018.2
	19,518.2	23,000.0	20,018.2	20,018.2				20,018.2
POSITIONS								
General Funds Appropriated S/F	204.0	202.0	197.0	202.0		-5.0		197.0
Non-Appropriated S/F	77.0	76.0	76.0	76.0				76.0
	281.0	278.0	273.0	278.0		-5.0		273.0

BASE, INFLATION, STRUCTURAL CHANGES, ENHANCEMENTS AND ONE-TIME ITEMS

*Recommend structural change of (\$553.9) in Personnel Costs and (5.0) FTEs to George Campus (90-04-04) to reflect new organizational structure.

HIGHER EDUCATION DELAWARE TECHNICAL COMMUNITY COLLEGE TERRY CAMPUS INTERNAL PROGRAM UNIT SUMMARY

90-04-06					Inflation			
Lines	FY 2019 Actual	FY 2020 Budget	FY 2021 Request	FY 2021 Base	& Volume Adjustment	Structural Changes	Enhance- ments	FY 2021
	netuur	Duager	Request	Duse	Rujustinent	Chunges	ments	Recommend
Personnel Costs								
General Funds	15,535.7	14,137.8	14,663.8	14,501.8		162.1		14,663.9
Appropriated S/F								
Non-Appropriated S/F	7,725.5	9,145.2	9,565.2	9,565.2				9,565.2
	23,261.2	23,283.0	24,229.0	24,067.0		162.1		24,229.1
Travel								
General Funds Appropriated S/F								
Non-Appropriated S/F	13.1	24.5	80.7	80.7				80.7
	13.1	24.5	80.7	80.7				80.7
Contractual Services								
General Funds								
Appropriated S/F								
Non-Appropriated S/F	3,325.4	3,345.2	3,763.9	3,763.9				3,763.9
	3,325.4	3,345.2	3,763.9	3,763.9				3,763.9
Energy								
General Funds								
Appropriated S/F								
Non-Appropriated S/F	483.8	525.0	500.0	500.0				500.0
	483.8	525.0	500.0	500.0				500.0
Supplies and Materials								
General Funds Appropriated S/F								
Non-Appropriated S/F	1,181.7	1,251.2	1,501.2	1,501.2				1,501.2
	1,181.7	1,251.2	1,501.2	1,501.2				1,501.2
Capital Outlay								
General Funds								
Appropriated S/F								
Non-Appropriated S/F	59.2	56.3	108.3	108.3				108.3
	59.2	56.3	108.3	108.3				108.3
Other Items								
General Funds								
Appropriated S/F								
Non-Appropriated S/F	1,706.5	1,402.8	1,402.8	1,402.8				1,402.8
a .	1,706.5	1,402.8	1,402.8	1,402.8				1,402.8
Grants								
General Funds	25.8	21.0	21.0	21.0				21.0
Appropriated S/F								
Non-Appropriated S/F	25.8	21.0	21.0	21.0				21.0
Work Stude	23.8	21.0	21.0	21.0				21.0
Work Study	27.0	21.7	01.7	01.7				31 -
General Funds	37.8	21.7	21.7	21.7				21.7
Appropriated S/F								
rion-Appropriated S/F	37.8	21.7	21.7	21.7				21.7
Non-Appropriated S/F	37.8	21.7	21.7	21.7				

HIGHER EDUCATION DELAWARE TECHNICAL COMMUNITY COLLEGE TERRY CAMPUS INTERNAL PROGRAM UNIT SUMMARY

90-04-06					Inflation			
Lines	FY 2019 Actual	FY 2020 Budget	FY 2021 Request	FY 2021 Base	& Volume Adjustment	Structural Changes	Enhance- ments	FY 2021 Recommend
Aid to Needy Students								
General Funds Appropriated S/F Non-Appropriated S/F	228.1	218.3	218.3	218.3				218.3
Tion Appropriated 5/1	228.1	218.3	218.3	218.3				218.3
TOTAL								
General Funds Appropriated S/F	15,827.4	14,398.8	14,924.8	14,762.8		162.1		14,924.9
Non-Appropriated S/F	14,495.2	15,750.2	16,922.1	16,922.1				16,922.1
	30,322.6	30,149.0	31,846.9	31,684.9		162.1		31,847.0
IPU REVENUES								
General Funds Appropriated S/F	2.7							
Non-Appropriated S/F	16,063.7	16,000.0	17,000.0	17,000.0				17,000.0
	16,066.4	16,000.0	17,000.0	17,000.0				17,000.0
POSITIONS								
General Funds Appropriated S/F	152.0	152.0	154.0	154.0				154.0
Non-Appropriated S/F	94.0	95.0	95.0	95.0				95.0
	246.0	247.0	249.0	249.0				249.0

BASE, INFLATION, STRUCTURAL CHANGES, ENHANCEMENTS AND ONE-TIME ITEMS

*Base adjustments include 2.0 FTEs (1.0 FTE Instructor and 1.0 FTE Administrative Assistant I) to address critical workforce needs.

*Recommend structural change of \$162.1 in Personnel Costs from Office of the President (90-04-01) to reflect projected expenditures.

HIGHER EDUCATION DIVME DIVME INTERNAL PROGRAM UNIT SUMMARY

90-07-01 Lines	FY 2019 Actual	FY 2020 Budget	FY 2021 Request	FY 2021 Base	Inflation & Volume Adjustment	Structural Changes	Enhance- ments	FY 2021 Recommend
Tuition Assistance General Funds Appropriated S/F	301.5	402.0	448.5	402.0			46.5	448.5
Non-Appropriated S/F	301.5	402.0	448.5	402.0			46.5	448.5
TOTAL General Funds Appropriated S/F Non-Appropriated S/F	301.5	402.0	448.5	402.0			46.5	448.5
Ton-Appropriated 5/1	301.5	402.0	448.5	402.0			46.5	448.5

IPU REVENUES

General Funds Appropriated S/F Non-Appropriated S/F

POSITIONS

General Funds Appropriated S/F Non-Appropriated S/F

BASE, INFLATION, STRUCTURAL CHANGES, ENHANCEMENTS AND ONE-TIME ITEMS

*Recommend enhancement of \$46.5 in Tuition Assistance to reflect projected expenditures.