Higher Education



Higher Education

University of Delaware

Delaware State University

- Sponsored Programs and Research

Delaware Institute of Veterinary Medical Education **Delaware Technical Community College**

- Office of the President
- Owens Campus
- George Campus
- Stanton Campus Terry Campus

*Organization for budgeting and accounting purposes only.

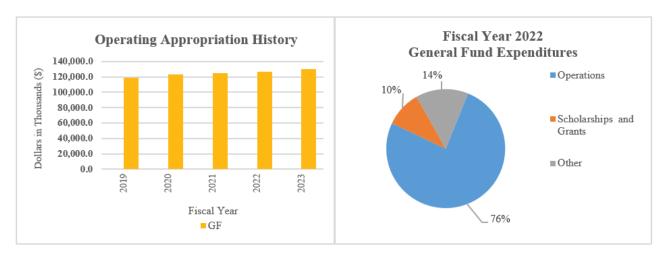
Delaware Geological Survey*

University of Delaware



At a Glance

- Enroll an average of 24,039 individuals and award 5,899 degrees;
- Offer 62 doctoral, 130 master, 154 bachelor and 3 associate degree programs and 100+ study abroad programs; and
- Offer 21 NCAA Division I teams, 36 club sports with over 1,400 participants, and 24 intramurals sports with over 5,300 participants.



Overview

The mission of the University of Delaware (UD) is to develop and maintain strong undergraduate and graduate curricula; strengthen academic, research and service programs; and maintain a strong academic reputation that continues to attract highly qualified students.

The educational experience at UD is one of intellectual fulfillment and preparation for productive careers. The first concern of UD's program of instruction is to provide rigorous and demanding standards to develop primary linguistic, cognitive and information skills in students for success at UD and in postgraduate life.

UD exists to cultivate learning, develop knowledge and foster the free exchange of ideas. State-assisted, yet privately governed, UD has a strong tradition of distinguished scholarship, research, teaching and service that is grounded in a commitment to increasing and disseminating scientific, humanistic and social knowledge for the benefit of the larger society. With roots reaching back to 1743, and chartered by the State in 1833, UD is a land-grant, sea-grant and space-grant institution.

UD is dedicated to outstanding undergraduate and professional education and serves as a major research university with extensive graduate programs. University faculty are committed to the

University of Delaware



intellectual, cultural and ethical development of students as citizens, scholars and professionals. Graduates are prepared to contribute to a global society that requires leaders with creativity, integrity and a dedication to service.

As an institution engaged in addressing the critical needs of the State, nation and global community, UD carries out its mission with the support of alumni who span the globe and partner with public, private and nonprofit institutions in Delaware and beyond.

On the Web

For more information, visit <u>udel.edu</u>.

Performance Measures

IPU	Performance Measure Name	Fiscal Year 2022 Actual	Fiscal Year 2023 Budget	Fiscal Year 2024 Governor's Recommended
90-01-01	University of Delaware			
	# of matriculated students: Undergraduate* Graduate	18,707 4,586	18,665 4,557	18,793 4,436
	% of resident students: Undergraduate* Graduate	39 24	37 21	38 22
	% of domestic underrepresented minority students:			
	Undergraduate* Graduate	18 13	19 12	20 14
	Median SAT scores for Newark campus entering freshman**	1,250	1,280	1,270
	% of student retention Newark campus freshman to sophomore***	91	91	92
	% of Newark campus students graduating within six years****	84	82	84

University of Delaware



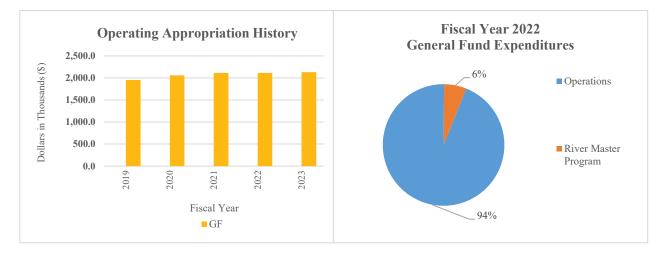
IPU	Performance Measure Name	Fiscal Year 2022 Actual	Fiscal Year 2023 Budget	Fiscal Year 2024 Governor's Recommended
	% of baccalaureate graduates			
	employed or in graduate			
	school****	90	97	95
	*Includes Associate in Arts prograi	n.		
	**UD accepts self-reported SAT sco	res for admissions re	view. In Fall 2022, 1,	188 (25.65%)
	students submitted SAT scores.			
	***Fiscal Year 2022 represents the entering cohort, and Fiscal Year 2	9		epresents the 2021
	**** Fiscal Year 2022 represents the entering cohort, and Fiscal Year 2	ne 2015 entering coho	ort, Fiscal Year 2023	represents the 2016
	***** Fiscal Year 2022 represents t 2021 graduating class., and Fiscal	he 2020 graduating o	class, Fiscal Year 202	

Delaware Geological Survey



At a Glance

- Serve as a science-support agency for all branches of State government;
- Conduct programs for geologic, hydrologic and topographic mapping of Delaware and maintain databases of subsurface geologic borings, cores, well records and samples;
- Conduct hydrologic and geologic research and investigations and disseminate the results through public service, publications and the Internet;
- Manage all agreements with the U.S. Geological Survey and U.S. Bureau of Ocean Energy Management, Regulation and Enforcement; and
- Maintain the Geological Survey building and all supporting equipment on the University of Delaware campus.



Overview

The Delaware Geological Survey (DGS) is a service-based agency whose mission is to provide objective earth science information, advice and service to its stakeholders: residents of Delaware, state agencies, local governments, policy makers, industries and educational institutions of Delaware. DGS conducts practical and applied geologic and hydrologic research and exploration for the benefit of the residents of Delaware. DGS disseminates information through the Internet, publications and public service.

On the Web

For more information, visit <u>dgs.udel.edu</u>.

Delaware Geological Survey



Performance Measures

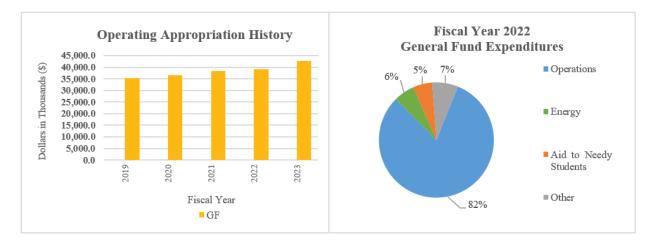
IPU	Performance Measure Name	Fiscal Year 2022 Actual	Fiscal Year 2023 Budget	Fiscal Year 2024 Governor's Recommended
90-01-02	Delaware Geological Survey			
	# of geologic mapping square			
	miles (cumulative)	2,756	2,814	2,872
	# of DGS well records in			
	database	58,235	66,000	74,000
	# of water level records in database (millions)	34.6	39.3	43.9
	# of water salinity observations to look for sea level rise & salt			
	water intrusion (millions)	6.4	8	9.7
	# of stream gages	10	10	10
	# of tide gages	7	7	7
	# of website page views			
	(annual)	165,032	164,133	167,987

Delaware State University



At a Glance

- Enroll an average of 5,243 individuals and graduates 894 students;
- Offer six doctoral, 21 master, 46 bachelor, and four associate degree programs;
- Recruit and retain outstanding and engaged faculty and provide a 16:1 student-to-faculty ratio;
- Maintain a retention rate of 75 percent, with goals to increase the rate by 2 percent annually for the next five years; and
- Maintain accreditation of Middle States Commission on Higher Education (MSCHE).



Overview

Delaware State University (DSU) is a public, comprehensive, 1890 land-grant institution that aspires to be America's most diverse, contemporary Historically Black College or University (HBCU). The University offers access and opportunity to diverse populations from Delaware, the nation and the world. DSU integrates excellence in teaching, research, and service within all associate, baccalaureate, master, and doctoral programs, while providing the individualized support necessary for all students to succeed. Our commitment to advancements in science, technology, liberal arts, and the professions produces capable and productive leaders prepared to contribute to the sustainability and economic development of the local, national and global community.

After the acquisition of Wesley College, now known as DSU Downtown, this campus became home to the Wesley College of Health and Behavioral Sciences (WCHBS) which houses the kinesiology, nursing, occupational therapy, public health, psychology, and social work programs. DSU Downtown has become a vibrant community partner in Downtown Dover. DSU Riverfront, the donated Capital

Delaware State University



One Building in Wilmington, DE, is the new home to the Graduate School. DSU reactivated the Capital Park Community Center to house the Biomedical Behavioral Allied Health Center and provided needed services to the community. DSU continues to manage its nationally acclaimed responses to the COVID-19 pandemic.

Currently enrolling 5,877 students, DSU is recognized as the nation's #2 public HBCU (*US News & World Report*). Over the past decade, college enrollment nationwide has declined by over 5 percent, while DSU has grown by 28 percent, including a presence in all three counties, online and adult learners; and in 23 nations across the globe.

DSU is the nation's top provider of professional pilots of color. Within Delaware, the University is a primary provider of teachers, nurses, social workers, and accountants of color; and a regional leader in placing students of color in graduate STEM programs. Core professional programs (e.g., Business, Teacher Education, and Nursing) remain the most prestigious national accreditations in their disciplines.

DSU is also home to the Early College School (ECS), which has recently expanded to include a middle school for 7th and 8th graders. The ECS high school division provides first-generation college-bound students the opportunity to earn 60+ college credits tuition-free before graduation saving their families an average of \$47,000 in higher education debt. Over 384 students have graduated from the ECS high school since the first class in 2018. Over the five graduating classes, the students have earned 11,576 college credits, been awarded \$32.2 million in scholarships, and 63.4 percent have elected to continue at Delaware State University.

DSU pursues a broad array of initiatives with significant positive social and economic impacts within Delaware. The Global Institute for Equity, Inclusion and Civil Rights at Delaware State University is a network designed to develop and share proven pathways for transforming communities of color and closing the gap to an inclusive economy. Currently, the four centers in The Global Institute are the Centers for Neighborhood Revitalization Research, Global Africa, Health Disparities, and the Academy of Healing Trauma Institute.

On the Web

For more information, visit <u>desu.edu</u>.

Delaware State University



Performance Measures

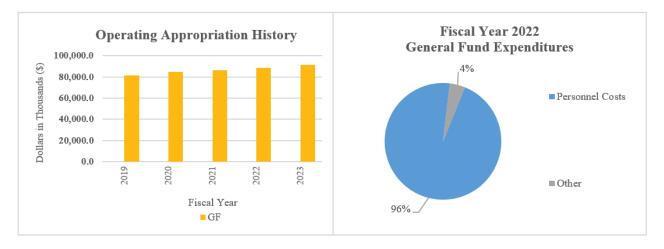
IPU	Performance Measure Name	Fiscal Year Fiscal Year 2022 2023 Actual Budget		Fiscal Year 2024 Governor's Recommended	
90-03-00	Delaware State University				
	# of students enrolled in credit courses	5,649	5,877	6,000	
	# of graduates	946	1,002	1,077	
	% of student retention - freshman to sophomore	75.1	75.8	77	
	% of six-year graduation rate	47	49	49	
	# of minority graduates in scientific, health-related, and teaching fields	194	204	214	
	# of graduates who enter graduate and professional schools	173	170	170	
	% of faculty with a terminal degree	87.8	87.8	87.8	
	\$ of competitive grants awarded (millions)	49.0	30.0	32.0	

Delaware Technical Community College



At a Glance

- Provide general education to help students become aware of social problems, develop an
 appreciation of human differences, enhance social and political involvement, realize
 environmental issues, build a sense of ethical responsibility, and have access to and use of
 informational resources;
- Provide transfer education programs that facilitate access to upper division baccalaureate degree programs at area colleges and universities;
- Provide opportunities for student development, including counseling, academic advising, career planning, financial aid programs, tutoring, student activities, job placement and transfer advisement;
- Offer workforce training to assist new and existing industries and businesses in improving quality and productivity; and
- Provide advanced technology applications for credit and non-credit education and training.



Overview

Delaware Technical Community College (DTCC) is a statewide multi-campus community college committed to providing open admission postsecondary education. DTCC provides academic, technical, continuing education and industrial training opportunities to Delaware residents at four campuses.





Numerous degree programs are offered, including the Associate in Applied Science degree, which is granted upon successful completion of specific curriculum requirements. In addition, diploma and certificate programs are offered in a variety of technical areas at each campus.

DTCC and its campuses are fully accredited by the Commission on Higher Education, Middle States Association of Colleges and Schools. In addition, several curricula have earned program-based accreditation by various professional organizations.

The George Campus is located in Wilmington; the Stanton Campus is near Newark; the Owens Campus is near Georgetown; and the Terry Campus is north of Dover.

The President's Office, located adjacent to the Terry Campus, functions as a central office by providing a variety of services in support of the campuses. DTCC's enrollment continues to reflect strong support of Delawareans with 96 percent of the College's students forecasted to be in-state residents. It is estimated that one-fourth of Delaware's adult population has taken courses at DTCC in its short history.

On the Web

For more information, visit <u>dtcc.edu</u>.

Performance Measures

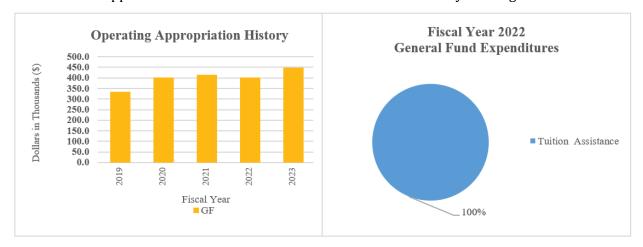
IPU	Performance Measure Name	Fiscal Year 2022 Actual	Fiscal Year 2023 Budget	Fiscal Year 2024 Governor's Recommended
90-04-00	Delaware Technical Commun	nity College		
	# of students enrolled in			
	academic programs	16,577	16,743	16,910
	# of Associate in Arts students	739	746	754
	% minority students	50	50	50
	% in-state students	94	96	96
	# of Bachelor degrees awarded	107	108	109
	# of Associate degrees awarded	1,749	1,766	1,784
	# of diplomas awarded	85	86	87
	# of certificates awarded	112	113	114
	# of non-credit awards	1,601	1,617	1,633
	% continuing education	39	39	39

Delaware Institute of Veterinary Medical Education



At a Glance

- Provide an alternative to a state-supported veterinary medical school; and
- Create opportunities for Delaware residents to obtain veterinary training.



Overview

In Fiscal Year 2021, the Delaware Institute of Veterinary Medical Education (DIVME) supported eight students at the University of Georgia and three students at Oklahoma State University.

In Fiscal Year 2022, the Delaware Institute of Veterinary Medical Education (DIVME) will support nine students at the University of Georgia and four students at Oklahoma State University.

In Fiscal Year 2023, the Delaware Institute of Veterinary Medical Education (DIVME) will support eight students at the University of Georgia and five students at Oklahoma State University.

Performance Measures

IPU	Performance Measure Name	Fiscal Year 2022 Actual	Fiscal Year 2023 Budget	Fiscal Year 2024 Governor's Recommended
90-07-01	Delaware Institute of Veterin	ary Medical Educa	ation	
	# of students supported in			
	veterinary medical schools	13	13	13

HIGHER EDUCATION DEPARTMENT SUMMARY

90-00-00		POSITI	IONS			DOLL	ARS	
	FY 2022	FY 2023	FY 2024	FY 2024	FY 2022	FY 2023	FY 2024	FY 2024
Appropriation Units	Actual	Budget	Request	Recommend	Actual	Budget	Request	Recommend
University of Delaware General Fund Appropriated Special Fund Non-Approp. Special Fund					131,392.0	132,179.2	139,647.3	137,217.3
Tron Tippropi Speekii Tunu	0.0	0.0	0.0	0.0	131,392.0	132,179.2	139,647.3	137,217.3
Delaware State University General Fund Appropriated Special Fund					38,227.0	42,750.6	47,141.7	44,731.3
Non-Approp. Special Fund					60,781.1	127,558.0	127,558.0	127,558.0
	0.0	0.0	0.0	0.0	99,008.1	170,308.6	174,699.7	172,289.3
Delaware Technical Community								
General Fund Appropriated Special Fund	793.0	793.0	793.0	793.0	89,757.2	91,427.6	94,134.7	94,134.7
Non-Approp. Special Fund	360.0	360.0	360.0	360.0	124,458.0	121,020.7	119,380.7	119,380.7
	1,153.0	1,153.0	1,153.0	1,153.0	214,215.2	212,448.3	213,515.4	213,515.4
DIVME General Fund Appropriated Special Fund Non-Approp. Special Fund					402.0	448.6	414.1	448.6
Non-Approp. Special Fund	0.0	0.0	0.0	0.0	402.0	448.6	414.1	448.6
TOTAL General Fund Appropriated Special Fund	793.0	793.0	793.0	793.0	259,778.2	266,806.0	281,337.8	276,531.9
Non-Approp. Special Fund	360.0	360.0	360.0	360.0	185,239.1	248,578.7	246,938.7	246,938.7
	1,153.0	1,153.0	1,153.0	1,153.0	445,017.3	515,384.7	528,276.5	523,470.6

Higher Education University of Delaware APPROPRIATION UNIT SUMMARY

90-01-00		POSITIONS					LARS	
	FY 2022	FY 2023	FY 2024	FY 2024	FY 2022	FY 2023	FY 2024	FY 2024
Programs	Actual	Budget	Request	Recommend	Actual	Budget	Request	Recommend
University of Delaware								
General Fund					129,259.1	130,046.3	137,446.3	135,016.3
Appropriated Special Fund								
Non-Approp. Special Fund								
	0.0	0.0	0.0	0.0	129,259.1	130,046.3	137,446.3	135,016.3
DE Geological Survey								
General Fund					2,132.9	2,132.9	2,201.0	2,201.0
Appropriated Special Fund								
Non-Approp. Special Fund								
	0.0	0.0	0.0	0.0	2,132.9	2,132.9	2,201.0	2,201.0
TOTAL								
General Fund					131,392.0	132,179.2	139,647.3	137,217.3
Appropriated Special Fund								
Non-Approp. Special Fund								
11 1 1	0.0	0.0	0.0	0.0	131,392.0	132,179.2	139,647.3	137,217.3

Higher Education University of Delaware University of Delaware Internal Program Unit Summary

90-01-01	FY 2022	FY 2023	FY 2024	FY 2024	Inflation & Volume	Structural	Enhance-	FY 2024
LINES	Actual	Budget	Request	Base	Adjustment	Changes	ments	Recommend
Biden School of Public Policy General Fund Appropriated Special Fund Non-Approp. Special Fund	1,067.5	1,079.3	1,079.3	1,079.3			195.0	1,274.3
	1,067.5	1,079.3	1,079.3	1,079.3			195.0	1,274.3
Center for Economic Education General Fund Appropriated Special Fund Non-Approp. Special Fund	203.3							
•	203.3	0.0	0.0	0.0				0.0
College of Agriculture&Nat Res General Fund Appropriated Special Fund Non-Approp. Special Fund	6,330.2	6,385.0	6,385.0	6,385.0				6,385.0
	6,330.2	6,385.0	6,385.0	6,385.0				6,385.0
College of Arts & Sciences General Fund Appropriated Special Fund Non-Approp. Special Fund	1,328.0	1,341.4	1,341.4	1,341.4				1,341.4
	1,328.0	1,341.4	1,341.4	1,341.4				1,341.4
College of Business & Economic General Fund Appropriated Special Fund Non-Approp. Special Fund	1,822.4	1,841.6	1,841.6	1,841.6				1,841.6
•	1,822.4	1,841.6	1,841.6	1,841.6				1,841.6
College of Earth Ocean&Envrnmt General Fund Appropriated Special Fund Non-Approp. Special Fund	868.8	878.1	878.1	878.1				878.1
	868.8	878.1	878.1	878.1				878.1
College of Education&Human Dev General Fund Appropriated Special Fund Non-Approp. Special Fund	2,885.1	2,914.8	2,914.8	2,914.8				2,914.8
	2,885.1	2,914.8	2,914.8	2,914.8				2,914.8
College of Engineering General Fund Appropriated Special Fund Non-Approp. Special Fund	849.3	858.8	1,358.8	858.8			500.0	1,358.8
	849.3	858.8	1,358.8	858.8			500.0	1,358.8

Higher Education University of Delaware University of Delaware Internal Program Unit Summary

90-01-01	FY 2022	FY 2023	FY 2024	FY 2024	Inflation & Volume	Structural	Enhance-	FY 2024
LINES	Actual	Budget	Request	Base	Adjustment	Changes	ments	Recommend
College of Health Sciences General Fund Appropriated Special Fund Non-Approp. Special Fund	591.8	598.5	598.5	598.5				598.5
	591.8	598.5	598.5	598.5				598.5
DE Center for Teacher Education General Fund Appropriated Special Fund Non-Approp. Special Fund	150.0							
	150.0	0.0	0.0	0.0			-	0.0
Nursing Expansion General Fund Appropriated Special Fund Non-Approp. Special Fund	247.3	247.3	247.3	247.3				247.3
	247.3	247.3	247.3	247.3	<u> </u>		-	247.3
On-Line Periodicals General Fund Appropriated Special Fund Non-Approp. Special Fund	516.8							
	516.8	0.0	0.0	0.0				0.0
Operations General Fund Appropriated Special Fund Non-Approp. Special Fund	98,114.3	97,949.2	100,849.2	100,849.2				100,849.2
	98,114.3	97,949.2	100,849.2	100,849.2				100,849.2
Other Programs General Fund Appropriated Special Fund Non-Approp. Special Fund	773.8	784.5	784.5	784.5				784.5
	773.8	784.5	784.5	784.5				784.5
Scholarships General Fund Appropriated Special Fund Non-Approp. Special Fund	12,667.8	15,167.8	19,167.8	15,167.8			1,375.0	16,542.8
-	12,667.8	15,167.8	19,167.8	15,167.8			1,375.0	16,542.8
SEED/Inspire Marketing General Fund Appropriated Special Fund Non-Approp. Special Fund	16.7							
	16.7	0.0	0.0	0.0				0.0

Higher Education University of Delaware University of Delaware Internal Program Unit Summary

90-01-01					Inflation			
	FY 2022	FY 2023	FY 2024	FY 2024	& Volume	Structural	Enhance-	FY 2024
LINES	Actual	Budget	Request	Base	Adjustment	Changes	ments	Recommend
Speech Pathology General Fund Appropriated Special Fund Non-Approp. Special Fund	700.0							
	700.0	0.0	0.0	0.0				0.0
Summer Sch - Gifted & Talented General Fund Appropriated Special Fund Non-Approp. Special Fund	126.0							
	126.0	0.0	0.0	0.0				0.0
TOTAL General Fund Appropriated Special Fund Non-Approp. Special Fund	129,259.1	130,046.3	137,446.3	132,946.3			2,070.0	135,016.3
	129,259.1	130,046.3	137,446.3	132,946.3			2,070.0	135,016.3
IPU REVENUES General Fund Appropriated Special Fund Non-Approp. Special Fund								
	0.0	0.0	0.0	0.0				0.0
POSITIONS General Fund Appropriated Special Fund Non-Approp. Special Fund								
	0.0	0.0	0.0	0.0				0.0

$\underline{\textbf{BASE}, \textbf{INFLATION}, \textbf{STRUCTURAL CHANGES}, \textbf{ENHANCEMENTS AND ONE-TIME ITEMS}}$

• Recommend enhancements of \$195.0 in Biden School of Public Policy for Center for Civics Education; \$500.0 in College of Engineering for the joint engineering program with Delaware State University; and \$1,375.0 in Scholarships for the First State Promise program. Do not recommend additional enhancement of \$2,625.0 in Scholarships.

Higher Education University of Delaware DE Geological Survey Internal Program Unit Summary

90-01-02					Inflation			
	FY 2022	FY 2023	FY 2024	FY 2024	& Volume	Structural	Enhance-	FY 2024
LINES	Actual	Budget	Request	Base	Adjustment	Changes	ments	Recommend
Operations General Fund Appropriated Special Fund Non-Approp. Special Fund	2,005.6	2,005.6	2,073.7	2,044.5			29.2	2,073.7
	2,005.6	2,005.6	2,073.7	2,044.5		_	29.2	2,073.7
River Master Program General Fund Appropriated Special Fund Non-Approp. Special Fund	127.3	127.3	127.3	127.3				127.3
	127.3	127.3	127.3	127.3				127.3
TOTAL General Fund Appropriated Special Fund Non-Approp. Special Fund	2,132.9	2,132.9	2,201.0	2,171.8			29.2	2,201.0
	2,132.9	2,132.9	2,201.0	2,171.8			29.2	2,201.0
IPU REVENUES General Fund Appropriated Special Fund Non-Approp. Special Fund								
	0.0	0.0	0.0	0.0				0.0
POSITIONS General Fund Appropriated Special Fund Non-Approp. Special Fund								
	0.0	0.0	0.0	0.0				0.0

BASE, INFLATION, STRUCTURAL CHANGES, ENHANCEMENTS AND ONE-TIME ITEMS

• Recommend enhancement of \$29.2 in Operations for Environmental Monitoring and Analysis (CEMA) Climate Data Repository.

Higher Education

Delaware State University APPROPRIATION UNIT SUMMARY

90-03-00		POSI	ΓIONS			DOL	LARS	
	FY 2022	FY 2023	FY 2024	FY 2024	FY 2022	FY 2023	FY 2024	FY 2024
Programs	Actual	Budget	Request	Recommend	Actual	Budget	Request	Recommend
Operations								
General Fund					38,227.0	42,750.6	47,141.7	44,731.3
Appropriated Special Fund								
Non-Approp. Special Fund					47,536.7	87,679.2	87,679.2	87,679.2
	0.0	0.0	0.0	0.0	85,763.7	130,429.8	134,820.9	132,410.5
Sponsored Programs and Research								
General Fund								
Appropriated Special Fund								
Non-Approp. Special Fund					13,244.4	39,878.8	39,878.8	39,878.8
	0.0	0.0	0.0	0.0	13,244.4	39,878.8	39,878.8	39,878.8
TOTAL								
General Fund					38,227.0	42,750.6	47,141.7	44,731.3
Appropriated Special Fund						,,,,,,,,,,,,,,,,,,,,,,,,,,,,,,,,,,,,,,,	.,	,
Non-Approp. Special Fund					60,781.1	127,558.0	127,558.0	127,558.0
Tron Tipprop. Special Luna	0.0	0.0	0.0	0.0	99,008.1	170,308.6	174,699.7	172,289.3

Higher Education Delaware State University Operations

90-03-01					Inflation			
LINES	FY 2022 Actual	FY 2023 Budget	FY 2024 Request	FY 2024 Base	& Volume Adjustment	Structural Changes	Enhance- ments	FY 2024 Recommend
Personnel Costs General Fund								
Appropriated Special Fund Non-Approp. Special Fund	47,479.4	40,520.9	40,520.9	40,520.9				40,520.9
	47,479.4	40,520.9	40,520.9	40,520.9				40,520.9
Travel General Fund Appropriated Special Fund								
Non-Approp. Special Fund		1,283.9	1,283.9	1,283.9				1,283.9
	0.0	1,283.9	1,283.9	1,283.9				1,283.9
Contractual Services General Fund Appropriated Special Fund								
Non-Approp. Special Fund	57.3	25,792.0	25,792.0	25,792.0				25,792.0
	57.3	25,792.0	25,792.0	25,792.0				25,792.0
Energy General Fund Appropriated Special Fund Non-Approp. Special Fund	2,195.9	2,195.9	2,195.9	2,195.9				2,195.9
	2,195.9	2,195.9	2,195.9	2,195.9				2,195.9
Supplies and Materials General Fund Appropriated Special Fund								
Non-Approp. Special Fund		438.9	438.9	438.9				438.9
	0.0	438.9	438.9	438.9				438.9
Debt Service General Fund Appropriated Special Fund								
Non-Approp. Special Fund		7,342.0	7,342.0	7,342.0				7,342.0
	0.0	7,342.0	7,342.0	7,342.0				7,342.0
Academic Incentive General Fund Appropriated Special Fund Non-Approp. Special Fund	50.0	50.0	50.0	50.0				50.0
	50.0	50.0	50.0	50.0				50.0
Aid to Needy Students General Fund Appropriated Special Fund Non-Approp. Special Fund	2,057.4	2,057.4	2,057.4	2,057.4				2,057.4
	2,057.4	2,057.4	2,057.4	2,057.4				2,057.4

Higher Education Delaware State University Operations

90-03-01					Inflation			
LINES	FY 2022 Actual	FY 2023 Budget	FY 2024 Request	FY 2024 Base	& Volume Adjustment	Structural Changes	Enhance- ments	FY 2024 Recommend
Athletic Grant General Fund Appropriated Special Fund Non-Approp. Special Fund	225.4	225.4	225.4	225.4				225.4
	225.4	225.4	225.4	225.4				225.4
Cooperative Extension General Fund Appropriated Special Fund Non-Approp. Special Fund	660.0	1,201.7	1,201.7	1,201.7				1,201.7
	660.0	1,201.7	1,201.7	1,201.7				1,201.7
Cooperative Forestry General Fund Appropriated Special Fund Non-Approp. Special Fund	2.3	88.8	88.8	88.8				88.8
	2.3	88.8	88.8	88.8				88.8
Cooperative Research General Fund Appropriated Special Fund Non-Approp. Special Fund	620.6	1,273.1	1,273.1	1,273.1				1,273.1
	620.6	1,273.1	1,273.1	1,273.1				1,273.1
General Scholarships General Fund Appropriated Special Fund Non-Approp. Special Fund	786.0	786.0	786.0	786.0				786.0
	786.0	786.0	786.0	786.0				786.0
Mishoe Scholarships General Fund Appropriated Special Fund Non-Approp. Special Fund	50.0	50.0	50.0	50.0				50.0
	50.0	50.0	50.0	50.0				50.0
Nursing Expansion General Fund Appropriated Special Fund Non-Approp. Special Fund	434.4	434.5	434.5	434.5				434.5
	434.4	434.5	434.5	434.5				434.5
Operations General Fund Appropriated Special Fund Non-Approp. Special Fund	30,714.8	33,606.1	37,997.2	34,176.8			1,410.0	35,586.8
	30,714.8	33,606.1	37,997.2	34,176.8			1,410.0	35,586.8

Higher Education Delaware State University Operations

90-03-01					Inflation			
LINES	FY 2022 Actual	FY 2023 Budget	FY 2024 Request	FY 2024 Base	& Volume Adjustment	Structural Changes	Enhance- ments	FY 2024 Recommend
	7 Ictuar	Duuget	request	Dusc	Trajustinent	Changes	ments	recommend
Other Items General Fund								
Appropriated Special Fund								
Non-Approp. Special Fund		12,301.5	12,301.5	12,301.5				12,301.5
	0.0	12,301.5	12,301.5	12,301.5				12,301.5
Racial Equality Consort General Fund Appropriated Special Fund Non-Approp. Special Fund		350.0	350.0	350.0				350.0
	0.0	350.0	350.0	350.0				350.0
SEED/Inspire Marketing General Fund Appropriated Special Fund Non-Approp. Special Fund	16.7							
1 (dii 1 ippi epi 2 perimi 1 min	16.7	0.0	0.0	0.0				0.0
Title VI Compliance								
General Fund Appropriated Special Fund Non-Approp. Special Fund	220.0	220.0	220.0	220.0				220.0
	220.0	220.0	220.0	220.0				220.0
Work Study General Fund Appropriated Special Fund Non-Approp. Special Fund	193.5	211.7	211.7	211.7				211.7
11 1 1	193.5	211.7	211.7	211.7				211.7
TOTAL								
General Fund Appropriated Special Fund	38,227.0	42,750.6	47,141.7	43,321.3			1,410.0	44,731.3
Non-Approp. Special Fund	47,536.7	87,679.2	87,679.2	87,679.2				87,679.2
	85,763.7	130,429.8	134,820.9	131,000.5			1,410.0	132,410.5
IPU REVENUES General Fund Appropriated Special Fund								
Non-Approp. Special Fund	47,589.0	87,679.2	87,679.2	87,679.2				87,679.2
	47,589.0	87,679.2	87,679.2	87,679.2				87,679.2

Higher Education Delaware State University Operations Internal Program Unit Summary

90-03-01					Inflation			
LINES	FY 2022 Actual	FY 2023 Budget	FY 2024 Request	FY 2024 Base	& Volume Adjustment	Structural Changes	Enhance- ments	FY 2024 Recommend
POSITIONS General Fund Appropriated Special Fund Non-Approp. Special Fund								
	0.0	0.0	0.0	0.0				0.0

BASE, INFLATION, STRUCTURAL CHANGES, ENHANCEMENTS AND ONE-TIME ITEMS

• Recommend enhancements of \$213.8 in Operations for Nursing program expansion; \$213.7 in Operations for Aviation Program Accreditation; and \$982.5 in Operations for joint engineering program with University of Delaware. Do not recommend additional enhancements of \$2,410.4 in Operations.

Higher Education Delaware State University Sponsored Programs and Research Internal Program Unit Summary

90-03-05					Inflation			
	FY 2022	FY 2023	FY 2024	FY 2024	& Volume	Structural	Enhance-	FY 2024
LINES	Actual	Budget	Request	Base	Adjustment	Changes	ments	Recommend
Personnel Costs								
General Fund								
Appropriated Special Fund	12 244 4	10.005.6	10.005.6	10.005.6				10.007.6
Non-Approp. Special Fund	13,244.4	19,095.6	19,095.6	19,095.6	-			19,095.6
	13,244.4	19,095.6	19,095.6	19,095.6				19,095.6
Contractual Services								
General Fund								
Appropriated Special Fund Non-Approp. Special Fund		20,783.2	20,783.2	20,783.2				20,783.2
Non-Approp. Special Fund								
	0.0	20,783.2	20,783.2	20,783.2				20,783.2
TOTAL								
General Fund								
Appropriated Special Fund	12 244 4	20.070.0	20.070.0	20.070.0				20.050.0
Non-Approp. Special Fund	13,244.4	39,878.8	39,878.8	39,878.8				39,878.8
	13,244.4	39,878.8	39,878.8	39,878.8				39,878.8
IPU REVENUES								
General Fund								
Appropriated Special Fund								
Non-Approp. Special Fund	13,455.4	39,878.8	39,878.8	39,878.8				39,878.8
	13,455.4	39,878.8	39,878.8	39,878.8				39,878.8
POSITIONS								
General Fund								
Appropriated Special Fund								
Non-Approp. Special Fund								
	0.0	0.0	0.0	0.0				0.0

BASE, INFLATION, STRUCTURAL CHANGES, ENHANCEMENTS AND ONE-TIME ITEMS

 \bullet Recommend base funding to maintain Fiscal Year 2023 level of service.

Higher Education

Delaware Technical Community College

APPROPRIATION UNIT SUMMARY

90-04-00		POSI	ΓIONS			DOL	LARS	
	FY 2022	FY 2023	FY 2024	FY 2024	FY 2022	FY 2023	FY 2024	FY 2024
Programs	Actual	Budget	Request	Recommend	Actual	Budget	Request	Recommend
Office of the President								
General Fund	57.0	57.0	57.0	57.0	10,446.6	16,022.9	17,593.7	17,593.7
Appropriated Special Fund								
Non-Approp. Special Fund	42.0	42.0	42.0	42.0	70,693.8	46,627.8	46,627.8	46,627.8
	99.0	99.0	99.0	99.0	81,140.4	62,650.7	64,221.5	64,221.5
Owens Campus								
General Fund	219.0	219.0	219.0	219.0	24,857.7	22,981.1	23,334.0	23,334.0
Appropriated Special Fund								
Non-Approp. Special Fund	76.0	76.0	76.0	76.0	15,775.0	23,265.9	21,235.6	21,235.6
	295.0	295.0	295.0	295.0	40,632.7	46,247.0	44,569.6	44,569.6
George Campus								
General Fund	166.0	166.0	166.0	166.0	16,977.0	16,967.2	17,210.5	17,210.5
Appropriated Special Fund								
Non-Approp. Special Fund	71.0	71.0	71.0	71.0	10,735.2	16,195.8	16,395.8	16,395.8
	237.0	237.0	237.0	237.0	27,712.2	33,163.0	33,606.3	33,606.3
Stanton Campus								
General Fund	197.0	197.0	197.0	197.0	20,267.4	20,257.7	20,544.5	20,544.5
Appropriated Special Fund								
Non-Approp. Special Fund	76.0	76.0	76.0	76.0	15,763.1	18,009.1	18,199.4	18,199.4
	273.0	273.0	273.0	273.0	36,030.5	38,266.8	38,743.9	38,743.9
Terry Campus								
General Fund	154.0	154.0	154.0	154.0	17,208.5	15,198.7	15,452.0	15,452.0
Appropriated Special Fund								
Non-Approp. Special Fund	95.0	95.0	95.0	95.0	11,490.9	16,922.1	16,922.1	16,922.1
	249.0	249.0	249.0	249.0	28,699.4	32,120.8	32,374.1	32,374.1
TOTAL								
General Fund	793.0	793.0	793.0	793.0	89,757.2	91,427.6	94,134.7	94,134.7
Appropriated Special Fund						,	ŕ	•
Non-Approp. Special Fund	360.0	360.0	360.0	360.0	124,458.0	121,020.7	119,380.7	119,380.7
11 1 1	1,153.0	1,153.0	1,153.0	1,153.0	214,215.2	212,448.3	213,515.4	213,515.4

Higher Education Delaware Technical Community College Office of the President Internal Program Unit Summary

90-04-01					Inflation			
LINES	FY 2022 Actual	FY 2023 Budget	FY 2024 Request	FY 2024 Base	& Volume Adjustment	Structural Changes	Enhance- ments	FY 2024 Recommend
Personnel Costs General Fund Appropriated Special Fund	8,429.6	13,100.7	14,671.5	13,739.5			932.0	14,671.5
Non-Approp. Special Fund	2,720.6	3,952.7	3,952.7	3,952.7				3,952.7
	11,150.2	17,053.4	18,624.2	17,692.2			932.0	18,624.2
Travel General Fund Appropriated Special Fund	((5	120.4	120.4	120.4				120.4
Non-Approp. Special Fund	66.5	138.4	138.4	138.4				138.4
Contractual Services								
General Fund Appropriated Special Fund		100.0	100.0	100.0				100.0
Non-Approp. Special Fund	63,517.1	39,714.9	39,714.9	39,714.9				39,714.9
	63,517.1	39,814.9	39,814.9	39,814.9				39,814.9
Energy General Fund Appropriated Special Fund								
Non-Approp. Special Fund		15.0	15.0	15.0				15.0
	0.0	15.0	15.0	15.0				15.0
Supplies and Materials General Fund Appropriated Special Fund								
Non-Approp. Special Fund	1,912.5	974.3	974.3	974.3				974.3
	1,912.5	974.3	974.3	974.3				974.3
Capital Outlay General Fund Appropriated Special Fund								
Non-Approp. Special Fund	2,475.5	1,772.5	1,772.5	1,772.5				1,772.5
	2,475.5	1,772.5	1,772.5	1,772.5				1,772.5
Academic Incentive General Fund Appropriated Special Fund Non-Approp. Special Fund	50.0	50.0	50.0	50.0				50.0
	50.0	50.0	50.0	50.0				50.0
Aid to Needy Students General Fund Appropriated Special Fund Non-Approp. Special Fund		39.3	39.3	39.3				39.3
	0.0	39.3	39.3	39.3				39.3

Higher Education Delaware Technical Community College Office of the President Internal Program Unit Summary

90-04-01					Inflation			
LINES	FY 2022 Actual	FY 2023 Budget	FY 2024 Request	FY 2024 Base	& Volume Adjustment	Structural Changes	Enhance- ments	FY 2024 Recommend
LINES	Actual	Duuget	Request	Dasc	Aujustment	Changes	ments	Recommend
Associate in Arts Pgm - Academic General Fund Appropriated Special Fund Non-Approp. Special Fund	1,496.9	1,496.9	1,496.9	1,496.9				1,496.9
•	1,496.9	1,496.9	1,496.9	1,496.9				1,496.9
Associate in Arts Pgm - Operations General Fund Appropriated Special Fund Non-Approp. Special Fund	236.0	236.0	236.0	236.0				236.0
·	236.0	236.0	236.0	236.0				236.0
Career Pathways General Fund Appropriated Special Fund Non-Approp. Special Fund	200.7	1,000.0	1,000.0	1,000.0				1,000.0
	200.7	1,000.0	1,000.0	1,000.0				1,000.0
Other Items General Fund Appropriated Special Fund								
Non-Approp. Special Fund	1.6	60.0	60.0	60.0				60.0
•	1.6	60.0	60.0	60.0				60.0
SEED/Inspire Marketing General Fund Appropriated Special Fund Non-Approp. Special Fund	33.4							
•	33.4	0.0	0.0	0.0				0.0
TOTAL General Fund	10,446.6	16,022.9	17,593.7	16,661.7			932.0	17,593.7
Appropriated Special Fund Non-Approp. Special Fund	70,693.8	46,627.8	46,627.8	46,627.8				46,627.8
	81,140.4	62,650.7	64,221.5	63,289.5			932.0	64,221.5
IPU REVENUES General Fund Appropriated Special Fund								
Non-Approp. Special Fund	72,535.4	46,650.0	46,650.0	46,650.0				46,650.0
•	72,535.4	46,650.0	46,650.0	46,650.0				46,650.0

Higher Education Delaware Technical Community College Office of the President Internal Program Unit Summary

90-04-01					Inflation			
LINES	FY 2022 Actual	FY 2023 Budget	FY 2024 Request	FY 2024 Base	& Volume Adjustment	Structural Changes	Enhance- ments	FY 2024 Recommend
POSITIONS								
General Fund Appropriated Special Fund	57.0	57.0	57.0	57.0				57.0
Non-Approp. Special Fund	42.0	42.0	42.0	42.0				42.0
	99.0	99.0	99.0	99.0				99.0

$\underline{\textbf{BASE, INFLATION, STRUCTURAL\ CHANGES, ENHANCEMENTS\ AND\ ONE-TIME\ ITEMS}}$

[•] Recommend enhancement of \$932.0 in Personnel Costs for compensation stabilization plan.

Higher Education Delaware Technical Community College Owens Campus

90-04-02					Inflation			
LINES	FY 2022 Actual	FY 2023 Budget	FY 2024 Request	FY 2024 Base	& Volume Adjustment	Structural Changes	Enhance- ments	FY 2024 Recommend
Personnel Costs								
General Fund Appropriated Special Fund	24,282.0	22,531.9	22,884.8	22,884.8				22,884.8
Non-Approp. Special Fund	6,915.3	11,274.2	11,274.2	11,274.2				11,274.2
	31,197.3	33,806.1	34,159.0	34,159.0				34,159.0
Travel General Fund Appropriated Special Fund								
Non-Approp. Special Fund	106.3	146.0	221.0	221.0				221.0
	106.3	146.0	221.0	221.0				221.0
Contractual Services General Fund Appropriated Special Fund								
Non-Approp. Special Fund	6,638.7	8,369.8	7,180.5	7,180.5				7,180.5
	6,638.7	8,369.8	7,180.5	7,180.5				7,180.5
Energy General Fund Appropriated Special Fund								
Non-Approp. Special Fund		130.3	0.0	0.0				0.0
	0.0	130.3	0.0	0.0				0.0
Supplies and Materials General Fund Appropriated Special Fund								
Non-Approp. Special Fund	1,610.9	1,872.9	1,954.9	1,954.9				1,954.9
	1,610.9	1,872.9	1,954.9	1,954.9		'		1,954.9
Capital Outlay General Fund Appropriated Special Fund								
Non-Approp. Special Fund	126.6	372.7	105.0	105.0				105.0
	126.6	372.7	105.0	105.0				105.0
Aid to Needy Students General Fund Appropriated Special Fund Non-Approp. Special Fund	254.6	244.8	244.8	244.8				244.8
	254.6	244.8	244.8	244.8				244.8
Early Childhood Assistance General Fund Appropriated Special Fund Non-Approp. Special Fund	116.9							
	116.9	0.0	0.0	0.0				0.0

Higher Education Delaware Technical Community College Owens Campus

Internal Program Unit Summary

90-04-02					Inflation			
LINES	FY 2022 Actual	FY 2023 Budget	FY 2024 Request	FY 2024 Base	& Volume Adjustment	Structural Changes	Enhance- ments	FY 2024 Recommend
Environmental Training General Fund Appropriated Special Fund Non-Approp. Special Fund	124.9	125.0	125.0	125.0				125.0
	124.9	125.0	125.0	125.0			-	125.0
Grants General Fund Appropriated Special Fund Non-Approp. Special Fund	70.9	48.2	48.2	48.2				48.2
	70.9	48.2	48.2	48.2			-	48.2
Other Items General Fund Appropriated Special Fund								
Non-Approp. Special Fund	377.2	1,100.0	500.0	500.0				500.0
	377.2	1,100.0	500.0	500.0				500.0
Work Study General Fund Appropriated Special Fund Non-Approp. Special Fund	8.4	31.2	31.2	31.2				31.2
	8.4	31.2	31.2	31.2				31.2
TOTAL								
General Fund Appropriated Special Fund	24,857.7	22,981.1	23,334.0	23,334.0				23,334.0
Non-Approp. Special Fund	15,775.0	23,265.9	21,235.6	21,235.6				21,235.6
	40,632.7	46,247.0	44,569.6	44,569.6				44,569.6
IPU REVENUES General Fund Appropriated Special Fund								
Non-Approp. Special Fund	18,197.1	24,000.0	24,000.0	24,000.0				24,000.0
	18,197.1	24,000.0	24,000.0	24,000.0				24,000.0
POSITIONS General Fund Appropriated Special Fund	219.0	219.0	219.0	219.0				219.0
Non-Approp. Special Fund	76.0	76.0	76.0	76.0				76.0
	295.0	295.0	295.0	295.0				295.0

BASE, INFLATION, STRUCTURAL CHANGES, ENHANCEMENTS AND ONE-TIME ITEMS

• Recommend base funding to maintain Fiscal Year 2023 level of service.

Higher Education Delaware Technical Community College George Campus

90-04-04					Inflation			
LINES	FY 2022 Actual	FY 2023 Budget	FY 2024 Request	FY 2024 Base	& Volume Adjustment	Structural Changes	Enhance- ments	FY 2024 Recommend
Personnel Costs General Fund Appropriated Special Fund	16,302.0	16,302.0	16,545.3	16,545.3				16,545.3
Non-Approp. Special Fund	3,970.8	6,446.0	6,446.0	6,446.0				6,446.0
	20,272.8	22,748.0	22,991.3	22,991.3				22,991.3
Travel General Fund Appropriated Special Fund								
Non-Approp. Special Fund	7.5	51.0	51.0	51.0				51.0
6 16								
Contractual Services General Fund Appropriated Special Fund	392.8	392.8	392.8	392.8				392.8
Non-Approp. Special Fund	5,825.2	5,834.5	5,834.5	5,834.5				5,834.5
	6,218.0	6,227.3	6,227.3	6,227.3				6,227.3
Energy General Fund Appropriated Special Fund								
Non-Approp. Special Fund		20.0	20.0	20.0				20.0
	0.0	20.0	20.0	20.0				20.0
Supplies and Materials General Fund Appropriated Special Fund								
Non-Approp. Special Fund	791.6	1,498.3	1,498.3	1,498.3				1,498.3
	791.6	1,498.3	1,498.3	1,498.3				1,498.3
Capital Outlay General Fund Appropriated Special Fund								
Non-Approp. Special Fund	89.7	346.0	546.0	546.0				546.0
	89.7	346.0	546.0	546.0				546.0
Aid to Needy Students General Fund Appropriated Special Fund Non-Approp. Special Fund	209.6	199.8	199.8	199.8				199.8
	209.6	199.8	199.8	199.8				199.8
Grants General Fund Appropriated Special Fund Non-Approp. Special Fund	60.6	32.5	32.5	32.5				32.5
	60.6	32.5	32.5	32.5				32.5

Higher Education Delaware Technical Community College George Campus Internal Program Unit Summary

90-04-04					Inflation			
LINES	FY 2022 Actual	FY 2023 Budget	FY 2024 Request	FY 2024 Base	& Volume Adjustment	Structural Changes	Enhance- ments	FY 2024 Recommend
Other Items General Fund								
Appropriated Special Fund Non-Approp. Special Fund	50.4	2,000.0	2,000.0	2,000.0				2,000.0
	50.4	2,000.0	2,000.0	2,000.0				2,000.0
Work Study General Fund Appropriated Special Fund Non-Approp. Special Fund	12.0	40.1	40.1	40.1				40.1
	12.0	40.1	40.1	40.1			-	40.1
TOTAL General Fund	16,977.0	16,967.2	17,210.5	17,210.5				17,210.5
Appropriated Special Fund Non-Approp. Special Fund	10,735.2	16,195.8	16,395.8	16,395.8				16,395.8
	27,712.2	33,163.0	33,606.3	33,606.3			-	33,606.3
IPU REVENUES General Fund Appropriated Special Fund								
Non-Approp. Special Fund	12,968.1	18,184.5	18,184.5	18,184.5				18,184.5
	12,968.1	18,184.5	18,184.5	18,184.5				18,184.5
POSITIONS General Fund	166.0	166.0	166.0	166.0				166.0
Appropriated Special Fund Non-Approp. Special Fund	71.0	71.0	71.0	71.0				71.0
	237.0	237.0	237.0	237.0			-	237.0

BASE, INFLATION, STRUCTURAL CHANGES, ENHANCEMENTS AND ONE-TIME ITEMS

• Recommend base funding to maintain Fiscal Year 2023 level of service.

Higher Education Delaware Technical Community College Stanton Campus

90-04-05					Inflation			
LINES	FY 2022 Actual	FY 2023 Budget	FY 2024 Request	FY 2024 Base	& Volume Adjustment	Structural Changes	Enhance- ments	FY 2024 Recommend
Developed Contra								
Personnel Costs General Fund Appropriated Special Fund	20,004.3	20,004.3	20,291.1	20,291.1				20,291.1
Non-Approp. Special Fund	5,190.0	8,445.0	7,358.3	7,358.3				7,358.3
	25,194.3	28,449.3	27,649.4	27,649.4				27,649.4
Travel General Fund								
Appropriated Special Fund Non-Approp. Special Fund	86.7	141.9	155.2	155.2				155.2
11 1 1	86.7	141.9	155.2	155.2				155.2
Contractual Services General Fund Appropriated Special Fund								
Non-Approp. Special Fund	9,092.1	6,915.7	8,754.7	8,754.7				8,754.7
	9,092.1	6,915.7	8,754.7	8,754.7				8,754.7
Energy General Fund Appropriated Special Fund								
Non-Approp. Special Fund		25.0	0.0	0.0				0.0
	0.0	25.0	0.0	0.0				0.0
Supplies and Materials General Fund Appropriated Special Fund								
Non-Approp. Special Fund	1,002.9	1,318.5	1,203.2	1,203.2				1,203.2
	1,002.9	1,318.5	1,203.2	1,203.2				1,203.2
Capital Outlay General Fund Appropriated Special Fund								
Non-Approp. Special Fund	126.9	356.0	341.0	341.0				341.0
	126.9	356.0	341.0	341.0				341.0
Aid to Needy Students General Fund Appropriated Special Fund Non-Approp. Special Fund	194.6	184.8	184.8	184.8				184.8
	194.6	184.8	184.8	184.8				184.8
Grants								
General Fund Appropriated Special Fund Non-Approp. Special Fund	62.7	27.5	27.5	27.5				27.5
	62.7	27.5	27.5	27.5				27.5

Higher Education Delaware Technical Community College Stanton Campus Internal Program Unit Summary

90-04-05					Inflation			
	FY 2022	FY 2023	FY 2024	FY 2024	& Volume	Structural	Enhance-	FY 2024
LINES	Actual	Budget	Request	Base	Adjustment	Changes	ments	Recommend
Other Items General Fund								
Appropriated Special Fund Non-Approp. Special Fund	264.5	807.0	387.0	387.0				387.0
	264.5	807.0	387.0	387.0				387.0
Work Study General Fund Appropriated Special Fund Non-Approp. Special Fund	5.8	41.1	41.1	41.1				41.1
	5.8	41.1	41.1	41.1				41.1
TOTAL General Fund	20,267.4	20,257.7	20,544.5	20,544.5				20,544.5
Appropriated Special Fund	20,207.4	20,237.7	20,344.3	20,344.3				20,344.3
Non-Approp. Special Fund	15,763.1	18,009.1	18,199.4	18,199.4				18,199.4
	36,030.5	38,266.8	38,743.9	38,743.9				38,743.9
IPU REVENUES General Fund Appropriated Special Fund								
Non-Approp. Special Fund	17,615.5	20,018.2	20,018.2	20,018.2				20,018.2
	17,615.5	20,018.2	20,018.2	20,018.2				20,018.2
POSITIONS General Fund	197.0	197.0	197.0	197.0				197.0
Appropriated Special Fund Non-Approp. Special Fund	76.0	76.0	76.0	76.0				76.0
	273.0	273.0	273.0	273.0				273.0

BASE, INFLATION, STRUCTURAL CHANGES, ENHANCEMENTS AND ONE-TIME ITEMS

• Recommend base funding to maintain Fiscal Year 2023 level of service.

Higher Education Delaware Technical Community College Terry Campus

90-04-06					Inflation			
LINES	FY 2022 Actual	FY 2023 Budget	FY 2024 Request	FY 2024 Base	& Volume Adjustment	Structural Changes	Enhance- ments	FY 2024 Recommend
Personnel Costs								
General Fund Appropriated Special Fund	16,937.7	14,937.7	15,191.0	15,191.0				15,191.0
Non-Approp. Special Fund	5,190.4	9,565.2	9,565.2	9,565.2				9,565.2
	22,128.1	24,502.9	24,756.2	24,756.2				24,756.2
Travel General Fund								
Appropriated Special Fund Non-Approp. Special Fund	81.6	80.7	80.7	80.7				80.7
11 1 1	81.6	80.7	80.7	80.7				80.7
Contractual Services General Fund Appropriated Special Fund								
Non-Approp. Special Fund	4,580.4	3,763.9	3,763.9	3,763.9				3,763.9
	4,580.4	3,763.9	3,763.9	3,763.9				3,763.9
Energy General Fund Appropriated Special Fund								
Non-Approp. Special Fund		500.0	500.0	500.0		-		500.0
	0.0	500.0	500.0	500.0				500.0
Supplies and Materials General Fund Appropriated Special Fund								
Non-Approp. Special Fund	1,275.2	1,501.2	1,501.2	1,501.2				1,501.2
	1,275.2	1,501.2	1,501.2	1,501.2				1,501.2
Capital Outlay General Fund Appropriated Special Fund								
Non-Approp. Special Fund	73.1	108.3	108.3	108.3				108.3
	73.1	108.3	108.3	108.3				108.3
Aid to Needy Students General Fund Appropriated Special Fund Non-Approp. Special Fund	228.1	218.3	218.3	218.3				218.3
	228.1	218.3	218.3	218.3				218.3
Grants General Fund Appropriated Special Fund Non-Approp. Special Fund	42.7	21.0	21.0	21.0				21.0
- · · · · · · · · · · · · · · · · · · ·	42.7	21.0	21.0	21.0				21.0
	•	•		•				

Higher Education Delaware Technical Community College Terry Campus Internal Program Unit Summary

90-04-06					Inflation			
LINES	FY 2022 Actual	FY 2023 Budget	FY 2024 Request	FY 2024 Base	& Volume Adjustment	Structural Changes	Enhance- ments	FY 2024 Recommend
Other Items General Fund Appropriated Special Fund								
Non-Approp. Special Fund	290.2	1,402.8	1,402.8	1,402.8				1,402.8
	290.2	1,402.8	1,402.8	1,402.8				1,402.8
Work Study General Fund Appropriated Special Fund Non-Approp. Special Fund		21.7	21.7	21.7				21.7
	0.0	21.7	21.7	21.7				21.7
TOTAL General Fund	17,208.5	15,198.7	15,452.0	15,452.0				15,452.0
Appropriated Special Fund Non-Approp. Special Fund	11,490.9	16,922.1	16,922.1	16,922.1				16,922.1
	28,699.4	32,120.8	32,374.1	32,374.1				32,374.1
IPU REVENUES General Fund Appropriated Special Fund								
Non-Approp. Special Fund	14,055.9	17,000.0	17,000.0	17,000.0				17,000.0
	14,055.9	17,000.0	17,000.0	17,000.0				17,000.0
POSITIONS General Fund	154.0	154.0	154.0	154.0				154.0
Appropriated Special Fund Non-Approp. Special Fund	95.0	95.0	95.0	95.0				95.0
	249.0	249.0	249.0	249.0				249.0

BASE, INFLATION, STRUCTURAL CHANGES, ENHANCEMENTS AND ONE-TIME ITEMS

• Recommend base funding to maintain Fiscal Year 2023 level of service.

Higher Education DIVME DIVME

Internal Program Unit Summary

90-07-01					Inflation			
LINES	FY 2022 Actual	FY 2023 Budget	FY 2024 Request	FY 2024 Base	& Volume Adjustment	Structural Changes	Enhance- ments	FY 2024 Recommend
Tuition Assistance	402.0	440.6	41.4.1	440.6				440.4
General Fund Appropriated Special Fund	402.0	448.6	414.1	448.6				448.6
Non-Approp. Special Fund								
11 1 1	402.0	448.6	414.1	448.6				448.6
	.02.0			1.1010				. 1010
TOTAL								
General Fund	402.0	448.6	414.1	448.6				448.6
Appropriated Special Fund								
Non-Approp. Special Fund								
	402.0	448.6	414.1	448.6				448.6
IPU REVENUES								
General Fund								
Appropriated Special Fund								
Non-Approp. Special Fund								
	0.0	0.0	0.0	0.0				0.0
POSITIONS								
General Fund								
Appropriated Special Fund Non-Approp. Special Fund								
	0.0	0.0	0.0	0.0				0.0

BASE, INFLATION, STRUCTURAL CHANGES, ENHANCEMENTS AND ONE-TIME ITEMS

• Do not recommend base adjustment of (\$34.5) in Tuition Assistance.